AQUALISA



A GREAT DAY STARTS WITH A GREAT SHOWER

Say Hello to Aqualisa smart mixer showers

At Aqualisa, we believe a great day starts with a great shower. We have been at the forefront of showering technology for 40 years. In 2001 we invented the first digital shower, offering precise control, consistent temperatures and a range of user friendly features to make showering more enjoyable. We have since renamed our digital showers 'smart' to reflect more accurately the unique functionality and intelligence behind this pioneering technology.

Now in 2017 we are introducing Q™, our latest smart mixer shower innovation. Made to Aqualisa's highest standards of quality design and engineering, Q™ is packed full of features, intuitive and easy to use. We believe it is the world's smartest and most personal shower yet.

To discover more, go to pages pages 18-21.



WELCOME

INTRODUCTION

LET'S GET STARTED	
YOUR WATER SYSTEM	
WAKE UP TO YOUR PERFECT SHOWER	10
WHICH SHOWER IS RIGHT FOR YOU?	

SMART SHOWERS

SIVI/ (ICT STIO VVLICS	
WHAT YOU NEED TO KNOW	16
PRODUCT RANGES	18
TECHNICAL INFORMATION	36
FEATURES AND PRICES	38

WHAT YOU NEED TO KNOW	48
PRODUCT RANGES	50
TECHNICAL INFORMATION	
FEATURES AND PRICES	

ELECTRIC SHOWERS

WHAT YOU NEED	
TO KNOW	96
PRODUCT RANGES	98
TECHNICAL INFORMATION	110
FEATURES AND PRICES	112

USEFUL INFORMATION

SMART TECHNOLOGY EXPLAINED 122 ECOLOGICAL FEATURES 124 RETROFITTING **CUSTOMER CARE** 128 GUARANTEE 129

For more information please visit us online at:

www.aqualisa.co.uk

Contact us on:

enquiries@aqualisa.co.uk

Phone us on: **01959 560 010**









AQUALISA

welcome

Our philosophy

Aqualisa is based in Westerham, Kent.

We are proud to be using British design

innovative technology to improve your

has always been the same: to use

shower experience.

and manufacturing skills. Our philosophy

Aqualisa the brand

Aqualisa is a British company that stands for quality, innovation, service and a sensational showering experience. A name to trust. For almost 40 years we have been at the forefront of cutting edge shower design. In 1977 our revolutionary thermostatic shower valve built a reputation for innovation and changed the British bathroom forever. We have since pioneered smart mixer showers as well as continuing to develop thermostatic shower technology. Today, for householders and installers alike, Aqualisa delivers superb performance and customer back-up that is second-to-none.

Obsessed with showers

Before 1977 British plumbing and showers were notoriously unreliable. Our founder was determined to change this and his revolutionary use of bi-metallic technology in showers brought bathrooms into the 20th century. In 2001, Aqualisa brought showers into the 'smart age' with another ground-breaking technology – the smart shower. Smart showers have since led the way in showering, providing reliable performance, unrivalled control and ease of use, and now in 2017, exciting new personalisation features meaning you can enjoy a unique showering experience, tailored to you.



Smart innovation

In 2017 we launched our latest smart shower, Q^{TM} Smart. Based on our precision smart technology, it also features customisable colour options, allows you to create personal shower experiences and has a unique water saving proximity sensor, so you can create your perfect shower, and save water too!

You can contact us on: 01959 560 010 Visit our website at: www.agualisa.co.uk

DID YOU KNOW?

AQUALISA REVOLUTIONISED THE THERMOSTATIC VALVE





FIRST THINGS FIRST

Which shower should I choose?

Regardless of the size of your bathroom, whether you live alone or have a big family, Aqualisa has a shower for you. We're experts in smart, mixer and electric shower technology. But which should you choose? We're more than happy to advise, but first it helps to answer a few simple questions... You can find lots of information on our website www.aqualisa.co.uk or call us on 01959 560 010.

WHAT FEATURES DO YOU WANT?

From simple electrics to our recently launched smart showers, we have a shower for every home and every budget.



HOW BIG IS YOUR BATHROOM?

Not all bathrooms are the same. Some are huge, some are compact. Most of our showers will fit any size bathroom or en-suite, and any style of enclosure from luxurious wet rooms and walk-throughs to space-saving enclosures. We also offer bath shower mixers for bathrooms where an over-bath shower is the best option.

TRADITIONAL OR CONTEMPORARY?

Functionality is important but so are aesthetics. That's why our designers spend so much time making sure our showers look the part. Our electric showers Aqualisa Lumi[™] and Sassi[™] are super modern but we also offer more traditional designs such as Aquatique[™] Thermo.


WHAT'S YOUR BUDGET?

Some people are seeking a single shower for the main bathroom, others their dream shower. Perhaps you are installing second or third showers that won't be used every day, updating a second home or refurbishing a buy-to-let property. We have showers to suit every price range, but ease of installation is crucial too. Designs such as our Quartz™ Electric and Vitalise™ Electric showers are particularly popular with installers because they are straightforward to install.



The Aqualisa range in a nutshell

So far we've asked lots of questions, which only you can answer. But once you've answered them, your choice of Aqualisa shower will be easier. Before you choose, let us explain what you'll find in the following pages. We offer three shower 'systems' or types of shower, and each has its own section.



SMART MIXER SHOWERS

Smart showers incorporate advanced technology so everyone can select a preferred temperature, and even start the shower from a remote control. Also, because the valve and controls are separate and can be sited apart they offer greater flexibility for installation. See page 14



MIXER SHOWERS

Aqualisa's thermostatic mixer showers are ultra reliable, superb value and very simple to use. Simply select your temperature, turn the lever and step in.

No manual blending of hot and cold water; the shower does it all for you, and maintains the temperature throughout. See page 46



ELECTRIC SHOWERS

Electric showers heat cold water to the right temperature, instantly, ideal if you have limited supplies of hot water; for example, large family households relying on a single immersion heater. You never have to worry about using up the hot water again. See page 94



CONCEALED OR EXPOSED?

and sleek because the plumbir which delivers water to the mixing valve or shower head is hidden behind the wall. Expose showers look just as stylish but the valve that blends the water and pipes that deliver it can be placed on the wall – making exposed showers really quick and easy to fit.



A power shower will fit the bill. True power showers have an integral pump, like our Aquastream™ Thermo or any pumped smart shower – all of these suit gravity water systems. However, if you have a high pressure water system and you want 'power-shower' performance, you can choose any other Aqualisa mixer or smart shower that has been designed specifically to work on high pressure water systems.



6 enquiries@aqualisa.co.uk www.aqualisa.co.uk



HARMONY™ HEADS

A brilliant combination of style, functionality and performance – the Harmony™ shower head is unique to Aqualisa. It comes as standard with all Quartz™ and Visage™ smart models, Midas™ 100 and 110, Dream™, Aspire™ DL, Siren™ SL, Colt™ and Aquastream™. User-friendly features include; impressive spray patterns, easy clean nozzles and an ingenious anti-twist mechanism that helps extend the life of your shower hose. They also have an 'eco' spray setting that reduces water consumption by up to 25% – without compromising your showering experience.



MAKING LIFE EASIER

We design for everyone, irrespective of age, mobility and special requirements. Our smart showers with either LED or colour screen displays let you know that water has reached temperature, tactile controls are easier to use, remote control means less effort to fill baths and instant smart dual outlets are ideal for all the family and the less able.



SAVING WATER, DROP BY DROP 🕵

We all have a responsibility to conserve resources. As a shower manufacturer ware particularly concerned with saving precious water resources. Technological advances mean we can do that whilst ensuring you still have a great shower experience. We've developed smart valves with an 'eco' mode capable of reducing water flow by up to 33%. Our new QTM smart shower features unique smart proximity sense technology so the water flow automatically reduces.

when you
step away
to shampoo
your hair or
shave your
legs! Harmony™
shower heads
have an 'eco' spray
setting that reduces

shower heads
have an 'eco' spray
setting that reduces water
consumption by up to 25 % and the
eco-stop button on the Midas™ rang
limits flow by up to 50 %.

HIGH QUALITY GUARANTEED

All our showers and accessories are engineered to the highest standards. They're also built to last. That's why we guarantee our products for up to 5 years. Find out more online and make sure you register your purchase to activate the guarantee.

For information on guarantees go to page 129 or visit aqualisa.co.uk/guarantee

DID YOU KNOW?

EACH
THERMACOIL™
IN AQUALISA'S
THERMO RANGE IS
WOUND BY HAND

This means we can be confident that the quality and precision of the temperature and flow of our Thermo showers is as reliable as possible.

WHERE TO BUY?

To find your nearest Aqualisa retailer visit our website and use our clever 'Where to buy' tool to find the stockist closest to where you live. Our retailers try to display as many Aqualisa showers as possible but it's always worth phoning them in advance if you want to view a specific model.

For help, call us on **01959 560 010** between 8.30am – 5.00pm, or alternatively send an email to **enquiries@aqualisa.co.uk** And don't forget you can always visit **aqualisa.co.uk/where-to-buy**

Which water system do you have?

There are three main types of water system found in British homes; high pressure, gravity and combi. The type of shower you can install will be determined by the water system so it's important to know which one is in your home. You may even need a pump to boost water flow. If in doubt, you should ask your plumber.



HIGH PRESSURE SYSTEM

This kind of system is often fitted in newer or refurbished properties. Water is provided via a high pressure hot water cylinder, which will often be located in an airing cupboard. An expansion tank is usually visible on top of the cylinder.

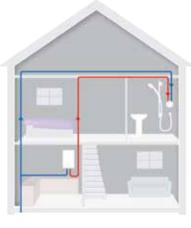
Booster pumps should not be used with this water system.



GRAVITY SYSTEM

Gravity systems are most common in the UK. They tend to be found in older properties. There is normally a cold water tank in the loft and a hot cylinder in the airing cupboard. The greater the vertical distance between the tank and the shower head, the better the performance.

To boost flow, you can fit a pump with this water system.



COMBI SYSTEM

A combination boiler – often referred to as a 'combi' – is usually located in the kitchen and fires up the moment you turn on a hot tap.

Booster pumps should not be used with this water system.

SHOWER PUMPS

If you have a gravity water system — you might need to add extra power to your shower. Designed and made exclusively for Aqualisa by pump experts Stuart Turner — the Mach range of pumps are ideal for use with mixer showers on gravity water systems and will deliver a truly sensational showering experience when teamed with an Aqualisa High Pressure/Combi smart valve.



Mach 120

Will give your shower a moderate boost – this will deliver what you need every time you start showering.



Mach 250

Will give a medium boost and is suitable for use with two shower heads or a single shower head with bodyjets.



Mach 3


Will deliver serious 'oomph'. This will be perfect to use with two shower heads and two bodyjets. Or a single shower head and four bodyjets – the ultimate in pump power!

Our pumps are suitable for use with Gravity water systems only.

8 enquiries@aqualisa.co.uk 9

Sensational showers simplified. A guide.

This simple guide will help you choose your new shower or bath fill. First, identify your water system using the diagrams and descriptions on page 9. Then, follow the chart on the right to choose the shower or bath fill that is suitable. For further help, call us on 01959 560 010.



10 enquiries@aqualisa.co.uk www.aqualisa.co.uk

Smart Mixer Showers



PAGE 14

Invented and launched by Aqualisa, smart showers provide ease of use, perfect temperature and with new $Q^{\mathbb{N}}$, customisable looks and functionality. A truly personal showering experience.



Mixer Showers



PAGE 46

Thermostatic mixer showers are reliable and deliver a constant flow of water at a consistent temperature. Aqualisa mixers still set the standard others follow, whether with our original Thermacoil valves, bar valve ranges or the latest Dream DCV range.




Electric Showers



PAGE 94

Simple and economical, electric showers heat water for your shower as and when it's required – there's no demand on stored hot water you might need elsewhere – and can be installed in hours. Ideal for additional shower rooms.

Useful Information



PAGE 120

Our final section is of interest to professional tradespeople and property owners alike. Find out what makes our smart showers special, the eco-friendly features we have developed, the ease of retrofitting Aqualisa showers and our Lifetime Care service promise.





12 enquiries@aqualisa.co.uk www.aqualisa.co.uk 13

be inspired

Smart Mixer Showers



Q™ Smart	18
Quartz™ smart dual outlet	22
Quartz [™] smart Shower	26
Quartz™ smart Bath	28
Visage™ smart dual outlet	30
$Visage^{TM}$ smart dual outlet with bath fill	32
Visage™ smart Shower	34

Technical Information 36-37 Features and prices 38-45



Smart Mixer Showers – what you need to know

Agualisa invented and pioneered ground-breaking smart mixer showers (or smart showers) in 2001. Since then we have been constantly refining and perfecting the technology so our products continue to lead the field. In 2017 we launched Q^{TM} Smart, our smartest and most personal shower yet, offering a truly unique showering experience.



WHY CHOOSE A SMART SHOWER?

Smart showers have all the features of conventional thermostatic mixer showers but with additional smart benefits.

Smart showers check the water temperature 100 times per second to ensure constant, accurate temperatures and they include safety features such as an automatic shut-off function to guarantee you and your family will be safe should your hot or cold water supplies unexpectedly fail. There is also reassurance of a pre-selected maximum temperature.

Plus, what makes them really smart is the vast array of user-friendly features which enhance you and your family's showering experience, including easy to use controls, remote activation and new personalisation options with our new

SAVE WATER AS YOU SHOWER

If you're eco conscious, then smart is the choice for you. The intelligent smart valve, which powers our smart showers, can be set to 'eco' mode capable of reducing water by up to 33%, plus with our new Q^{TM} smart shower we have introduced a new proximity sensor feature which reduces water flow when you step away to shampoo or condition your hair, or shave your legs.



With smart showers you don't have to reach in to test the temperature - they visually let you know when your perfect temperature has been reached with an LED indicator that flashes. Plus with an optional remote control, you can even turn on your shower from outside the enclosure.







Are smart showers suitable for my bathroom?

Smart technology works in all bathrooms, small or large, for all people. It's great for families because precise temperature control means your shower will be temperature perfect, every time. You can choose adjustable heads with multiple spray patterns or drencher heads offering you a spa-like experience. We even have smart bath fills, making life easier if you have children who bathe every night. So whether you're upgrading or starting from scratch you really can't go wrong.



LOVED BY INSTALLERS

There is an additional, innovative benefit that has an impact on installation – the water blending valve and control are separate. And since the smart valve is no larger than a shoe box it can be located in the loft, airing cupboard or even under a bath, making it easy to install and access for maintenance. Less pipework and no valve to bury means smart showers can be installed quickly and easily with minimum disruption.





David Beattie, Aqualisa product trainer



Q[™] Smart

Smart shower with single or dual outlets

We are proud of Q^{TM} , our next generation smart mixer shower that's set to revolutionise the way we shower. Based on Aqualisa's precision smart technology ensuring superb performance and packed full of features, this is our smartest and most personal shower yet.

Crafted with high quality materials, Q[™] was designed with individuality and style in mind. Whether you prefer to make a style statement, unwind after a work out or do your bit for the environment, Q™ is designed to fit around you.



Intuitive and easy to use, you're in complete control with Q^{TM} . Its unique proximity sensor will greet you with a friendly 'Hello' displayed on the screen, and the shower will power on when you press the on/off touch switch. A single $Q^{\text{\tiny TM}}$ lever, controlled by magnets, will effortlessly glide when you move it up and down to adjust the flow, or press in to navigate the menu. Turn the temperature bezel clockwise and anti-clockwise to select your temperature and you will see the precise temperature being displayed on the screen as you move it.

YOUR PERSONALISED SHOWERING EXPERIENCE

At the heart of Q^{TM} lies My Q^{TM} , which gives you the ability to choose from a range of pre-set experiences that we have created for you like 'Eco', 'Sport' and 'Family' as well as the option to create and save your own showering experiences with your unique combinations of temperature, outlet, flow and duration, so that you can repeat that perfect shower every time, even the last one you had.



- Unique proximity sensor that reduces water flow when stepping away from the shower
- Touch on/off switch
- Single control lever
- Wireless remote control
- Pre-set and personalised shower experiences
- Customisable colour options
- TFT colour display screen





SAVE WATER **AS YOU SHOWER**

Eco conscious? If you are eco conscious like we are, you will be able to save water as you shower with Q™'s unique proximity sense technology. Water flow is automatically reduced when you step away from its proximity sensor to shampoo your hair or shave your legs. When you move back in front of the sensor, it will resume its original flow. And should you forget to turn it off and step out of the shower completely, Q[™] will automatically turn it off for you.





Q[™] Smart

Smart shower with single or dual outlets

COLOUR YOUR WORLD

We have created a range of five different colour accents to choose from to suit your style and decor, from Sunrise Orange to Lagoon Blue. Your choice will include a matching colour accent for both the bezel and the shower handset.



EFFICIENT SHOWERING PERFORMANCE

Powered by the new and improved QuartzTM smart valve which analyses temperature 100 times a second, Q^{TM} will deliver you precision shower performance and temperature every time. From the moment you walk in the shower to the minute you step out.



BESPOKE SHOWERING

Premium to the last detail, Q^{TM} comes with a customisable handset and drencher head to maximise the showering experience. The new VitaTM handset gives a wonderful showering experience with 3 different shower modes available in a simple click. The 250mm drencher head will deliver you a fuller, spa-like experience.





REMOTE CONTROL

Experience the ultimate convenience of a Q^{TM} wireless remote control, allowing you to turn the shower on from outside the enclosure, or even from your bedside table. The remote control can be mounted anywhere and can be recharged via USB.



SINGLE AND DUAL OUTLET

Whether you're after a multi-tasking dual outlet shower with bath fill option for your family bathroom or your own bathroom with the Q^{TM} drencher head, there's a Q^{TM} shower system to suit. Plus, choose an exposed system and make installation hassle free.

20 enquiries@aqualisa.co.uk www.aqualisa.co.uk drencher heads with Lagoon Blue accent and remote control.

See page 39 www.aqualisa.co.uk 21

Quartz™ smart dual outlet

Smart shower with adjustable and drencher heads and bath fill

Quartz™smart dual outlet is intuitive and easy to use, boasting one touch control, illuminated 'shower ready' LEDs showing when it's time to step in. Plus, you can choose a remote control so you don't get wet when starting, stopping or diverting your shower. To top it all, a stunning drencher and adjustable shower head combination give 'power shower' performance at the touch of a button.



- Precise, temperature perfect, thermostatic showering
- Easy to use push button start/stop and divert control
- Intuitive LED display shows the chosen temperature has been reached
- \blacksquare the convenience of a remote control
- Set to 'eco' mode and save up to 33 % water
- A range of useful accessories such as retrofit wallplate, corner fixing brackets and rail extension will make retrofitting a Quartz[™] smart shower simple
- Suits all approved UK domestic water systems







The easy to use push button controls – just step in when the LED display stops flashing



Add a remote control and you can start, stop or divert your shower from outside the shower area



Quartz™ smart dual outlet

Smart shower with adjustable and drencher heads and bath fill

Switch instantly between drencher and adjustable head with smart control. Plus, exposed smart showers can be fitted with minimal disruption to existing décor. And with corner fixing brackets, there's more room for showering.



- Illuminated controls show when the shower temperature has been reached
- 'Eco mode' reduces water usage by up to 33 %
- Team adjustable shower head with 250mm drencher or bath fill for family flexibility
- Suits all approved UK domestic water systems





A wireless remote control can be placed on the wall for easy start/stop or divert between shower heads





The generous 250mm drencher head gives an indulgent deluge showering experience



Quartz[™] smart exposed shower corner fixing brackets ensure the shower head and control are neatly tucked away

SMART PRECISION

You can be sure of safe and reliable temperatures every time you shower. Hot and cold water are blended with smart precision in the smart valve which is located up to 10 metres away from the showering area – in the loft, the airing cupboard or under the bath.



Quartz[™] smart Shower

Smart shower with adjustable or drencher head

For an uncluttered look. choose a single outlet concealed or exposed Quartz[™] smart shower. Start or stop the shower with the touch of a button and walk in when the display stops flashing. For extra 'oomph' press the boost button.





- Precise, temperature perfect, thermostatic showering
- Easy to use push button start/stop control
- Intuitive LED display shows when the chosen temperature has been reached
- Boost button for a powerful showering performance
- Treat yourself to the convenience of a remote control

- Set 'eco' mode on installation and reduce water usage by up to 33 %
- A range of useful accessories such as retrofit wallplate, corner fixing brackets and extension rail make retro fitting a Quartz™ smart shower simple
- Suits all approved UK domestic water systems

Harmony™ shower head features 4 ray patterns including an 'eco' setting which

compromising your showering experience



Choose either a concealed or an exposed shower to suit your bathroom design and budget



For a fuss free bathroom refurb opt for a wireless remote control



For full range, features and prices See page 36




No more fiddling with taps or trying to get the right blend of hot and cold. All it takes is one touch to start or stop the flow. Easy. "Our smart BATH FILL is AMAZING, all I have to do is put in the plug, press the button and RELAX!" Yvette Szarzynska, Bromley See page 42

Quartz™ smart bath

Bath control with bath fill

Luxury at your fingertips.

To take an indulgent bath, just put in the plug, press the button and Quartz™ smart bath will deliver beautifully blended, family safe water for a perfect bath. Added bonus? No taps for an uncluttered bathing area.







Unlike conventional bath taps, the controller can be placed in any convenient location and is 'cool to touch'

- One touch, 'cool to touch' controls no more fiddling with taps
- Intuitive illuminated controls show when the water is the right temperature
- Stylish and unobtrusive bath fill
- No cold baths if hot water runs out the bath will just stop filling
- For a touch of added convenience, team your smart bath fill with a remote control

This stylish chrome finish filler also acts as an overflow





Visage™ smart dual outlet

Smart shower with adjustable and drencher heads

Beautifully styled in sleek, polished chrome, Visage™ smart has flexible configurations, long rail and simple one touch controls making it the perfect choice for busy family bathrooms.



Simple one touch control with intuitive 'shower ready' LED







- Simple to use, one push to start or stop and, push and hold to divert between outlets
- LED display on the control shows that water has reached temperature
- Comes as both dual and single outlet showers
- Choose a remote control and you can start the shower from elsewhere in the bathroom



ECO-FRIENDLY

Great looking and family friendly, Visage™ smart has an 'eco' mode which will save water by 33 %. For additional savings click the 'eco' setting on the Harmony™ shower head and make an additional 25 % water saving without compromising performance.







Visage™ smart dual outlet

Smart shower with adjustable head and bath fill



Family bath and shower times are a dream with Visage™ smart dual outlet. Great for space saving, plus precision blended water makes for simple and family safe bathing and showering.





- Great looking shower with contemporary styling
- Easy to use controls one touch to start or stop and push and hold to divert between outlets
- 'Cool to touch' controller



- Use the remote control so you can start showering or running the bath from elsewhere in the bathroom
- Suits all approved UK domestic water systems







Contemporary looking, slimline bath fill and no fiddly taps to adjust when running a bath, makes bath time a treat



You can be sure of safe and reliable temperatures every time you shower or bathe with Visage™ smart dual outlet

Visage[™] smart Shower

Smart shower with adjustable or drencher head

Keep it simple with $Visage^{TM}$ smart shower – fast and fuss free to fit with minimalist looks and polished chrome finish, Visage™ smart will enhance any bathroom scheme.









the 90mm

 $\mathsf{Harmony}^\mathsf{TM}$ shower head, with 4 spray patterns including an 'eco' setting, for a



Choose a remote control and you can start or stop the shower before you step in -a cold splash of water when you start the shower will be a thing of the past

- One touch controls make $Visage^{\scriptscriptstyle\mathsf{TM}}\ smart\ easy\ to\ use$ for all the family
- Flashing to steady LEDs show that water has reached temperature and it's time to step in
- Choose an exposed shower and upgrade your bathroom with minimal disruption
- Set 'eco' mode on installation and save up to 33% water
- Comes with a 90mm Harmony™ shower head with 'eco' spray setting for additional 25 % water savings
- Alternative choices include a concealed adjustable or luxurious drencher head
- Suits all approved UK domestic water systems





TECHNICAL INFORMATION SMART SHOWERS	QUARTZ™ SMART		VISAGE™ SMART		Q™ SMART	
SIVI/ (ICT SITO VVEICS	DUAL OUTLET	SINGLE OUTLET	DUAL OUTLET	SINGLE OUTLET	DUAL OUTLET	SINGLE OUTLET
Recommended retail price from (exc VAT)	£849.17	£699.17	£ 599.17	£457.50	£975.00	£783.33
Configurations available						
Concealed valve (for less cluttered bathroom)	•	•	•	•	•	•
Exposed valve (ideal for easy installation)	•	•	•	•	•	•
Bath shower combination	•		•		•	
Divert to more than one outlet	•		•		•	
Controller features						
Flow control	Single	Single/Boost	Single	Single	Variable	Variable
One touch start/stop	•	•	•	•	•	•
Easy to use dual outlet button	•		•		•	•
Smooth glide temperature control or lever	•	•	•	•	•	•
'Cool to touch' controls	•	•	•	•	•	•
Illuminated LED display	•	•	•	•		
Full colour screen control menu					•	•
Proximity sensor					•	•
Controller finish	Chrome plated	Chrome plated	Chrome plated	Chrome plated	Glass front plus colour accent	Glass front plus colour accent
Remote control (optional accessory)						
Remote control	Wired/Wireless	Wired/Wireless	Wired	Wired	Wireless	Wireless
Shower heads, hoses and rails and accessories						
Adjustable head size (diameter)	105mm	105mm	90mm	90mm	130mm	130mm
Number of sprays on handsets	4	4	4	4	3	3
Drencher head (diameter)	250mm	250mm	200mm	200mm	250mm	250mm
Long adjustable shower rail (concealed only)	850mm	850mm	800mm	800mm	850mm	850mm
Hose style	Ribbed chrome	Ribbed chrome	Ribbed chrome	Ribbed chrome	Ribbed chrome	Ribbed chrome
Retrofit wall plate	•	•				
Corner fixing brackets for exposed showers	•	•				
Rail extension kit for exposed showers	•	•	•	•	•	•
Eco features						
Water saving spray patterns	•	•	•	•		
Eco-setting in processor	•	•	•	•	٠	•
Eco mode in control menu					•	•
Proximity sense technology					•	•











DID YOU KNOW?

WE'VE WON A QUEEN'S AWARD FOR INNOVATION

commitment to the technology, has earned us one of the UK's most prestigious business awards.





FEATURES AND PRICES

Q^{m} Smart





KEY FEATURES

- 1 On/off touch switch
- 2 Proximity sensor 3 Temperature bezel
- 4 Q™ Lever 5 Colour Display 6 Colour Accent

Five colour accents to select





White



Grey







Q^{TM} bezel and handset colour accent packs

QTD.AA.01 Stardust Silver † £8.33 £10.00 inc. VAT QTD.AA.02 Polar White † £8.33 £10.00 inc. VAT QTD.AA.03 Shadow Grey + £8.33 £10.00 inc. VAT QTD.AA.04 Lagoon Blue + £8.33 £10.00 inc. VAT QTD.AA.05 Sunrise Orange † £8.33 £10.00 inc. VAT



Product dimensions are for guidance only. Please refer to installation guides for installation requirements.









Q^{m} with adjustable head

QTC.01.AD.HP † £783.33 £940.00 inc. VAT Gravity Pumped QTC.01.AD.GP

† £875.00 £1,050.00 inc. VAT



Q^{m} with fixed wall head

QTC.01.FW.HP † £783.33 £940.00 inc. VAT Gravity Pumped QTC.01.FW.GP † £875.00 £1,050.00 inc. VAT



Q™ with adjustable and fixed wall heads

QTC.02.FW.HP † £987.50 £1,185.00 inc. VAT Gravity Pumped QTC.02.FW.GP † £1.079.17 £1.295.00 inc. VAT



Q^{m} with adjustable and fixed ceiling heads

QTC.02.FC.HP † £987.50 £1,185.00 inc. VAT Gravity Pumped QTC.02.FC.GP † £1.079.17 £1.295.00 inc. VAT



$Q^{\scriptscriptstyle\mathsf{TM}}$ exposed with adjustable head

QTE.01.AD.HP † £841.67 £1,010.00 inc. VAT Gravity Pumped QTE.01.AD.GP † £915.83. £1,099.00 inc. VAT



Q^{m} exposed with adjustable and fixed ceiling heads

QTE.02.FC.HP † £1,045.00 £1,254.00 inc. VAT Gravity Pumped QTE.02.FC.GP † £1,132.50 £1,359.00 inc. VAT



Q™ with adjustable head and bath fill

QTE.02.BT.HP † £1,083.33 £1,300.00 inc. VAT Gravity Pumped QTE.02.BT.GP † £1,154.17 £1,385.00 inc. VAT



WIRELESS REMOTE CONTROL

Q™ Remote control O.RMT † £104.17 £125.00 inc. VAT

38 enquiries@aqualisa.co.uk www.agualisa.co.uk 39

[†] Prices shown are recommended retail prices. VAT quoted at 20%.

FEATURES AND PRICES

Quartz[™] smart



KEY FEATURES

- 1 Easy clean nozzles
- 2 Easy click spray selector
- 3 Anti-twist hose connector
- 4 Pinch grip slider
- 5 Adjustable rail fitting
- 6 Chrome gel hanger
- 7 Chrome plated metal hose length 1.5m
- 8 Easy fit wall arm

Product measurements are for guidance only. Please refer to installation guides for installation requirements.



DRENCHER HEAD

■ 250mm wall fixed drencher head with easy fit 400mm arm





REMOTE

CONTROL

■ Single or dual outlet

versions available

versions available

LED lighting display

■ Wired or wireless

■ 'Shower ready'

25mm

CONTROL

- Single outlet, dual outlet or bath fill versions available
- One touch start/stop button
- 'Shower ready' LED lighting display
- Boost button on single outlet version



 $QUARTZ^{\mathsf{TM}}$ **SMART EXPOSED**



BATH OVERFLOW FILLER

Includes clicker waste fitting P-trap/U-bend not included.

QUARTZ™ smart dual outlet ■







† £903.33 £1,084.00 inc. VAT Gravity Pumped* QZD.A2.BV.DVFC.14

QZD.A2.BV.DVBTX.14 † £936.67 £1,124.00 inc. VAT † £995.00 £1.194.00 inc. VAT



Ouartz™ smart dual outlet concealed with adjustable head and bath overflow filler HP/Combi QZD.A1.BV.DVBTX.14 † £849.17 £1,019.00 inc. VAT Gravity Pumped*



Ouartz™ smart dual outlet exposed with adjustable head and ceiling fixed drencher HP/Combi OZD.A1.EV.DVFC.14 † £961.67 £1,154.00 inc. VAT Gravity Pumped* QZD.A2.EV.DVFC.14 † £1.049.17 £1.259.00 inc. VAT

QUARTZ™ smart **I**



HP/Combi

QZD.A1.BV.DVFW.14

QZD.A2.BV.DVFW.14

Gravity Pumped*

† £903.33 £1,084.00 inc. VAT

† £995.00 £1,194.00 inc. VAT

Quartz™ smart dual outlet exposed with adjustable head and bath overflow filler HP/Combi

QZD.A1.EV.DVBTX.14 † £903.33 £1,084.00 inc. VAT Gravity Pumped* QZD.A2.EV.DVBTX.14

† £995.00 £1,194.00 inc. VAT

4 SPRAY PATTERNS

Quartz™ smart concealed with adjustable head HP/Combi QZD.A1.BV.14 † £699.17 £839.00 inc. VAT

Gravity Pumped* QZD.A2.BV.14

† £790.83 £949.00 inc. VAT



Quartz™ smart concealed with fixed head HP/Combi QZD.A1.BR.14 † £699.17 £839.00 inc. VAT Gravity Pumped* QZD.A2.BR.14

† £790.83 £949.00 inc. VAT



Quartz[™] smart exposed with adjustable head HP/Combi QZD.A1.EV.14 † £757.50 £909.00 inc. VAT Gravity Pumped* QZD.A2.EV.14 † £832.50 £999.00 inc. VAT

 \dagger Prices shown are recommended retail prices. VAT quoted at 20 % . * Gravity Pumped variant comes with integral pump.



QUARTZ™ smart Bath **■** with bath fill

SINGLE OUTLET For Quartz™ smart systems





For Quartz™ smart dual outlet

DUAL OUTLET

systems only

Quartz™ smart dual outlet remote control QZD.B3.DVDS.14 † £78.33 £94.00 inc. VAT

Quartz™ smart wireless remote OZD.B3.WR.14



Quartz™ smart dual outlet wireless remote QZD.B3.DVWR.14 † £115.83 £139.00 inc. VAT



2YEAR GUANNIE QUARTZ™ smart remotes ■■■



Quartz™ smart remote control QZD.B3.DS.14 † £78.33 £94.00 inc. VAT



† £115.83 £139.00 inc. VAT



QUARTZ™ smart accessories



Quartz™ smart concealed

To cover any existing damage

to décor where the Quartz™

smart concealed is replacing

retrofit wall plate

an existing shower QZD.B3.RWP.14

† £20.00 £24.00 inc. VAT



Quartz™ smart exposed

QZD.C3.EVCB.14

† £36.67 £44.00 inc. VAT

rail corner fixing brackets

Quartz™ smart exposed rail extension (550mm) For higher than normal ceilings when fitting Quartz™smart exposed systems 223217 † £24.17 £29.00 inc. VAT



Extension rail can be cut to suit



Quartz™ smart Bath with bath fill

Gravity Pumped* QZD.A2.BTX.14

HP/Combi QZD.A1.BTX.14

† £428.33 £514.00 inc. VAT

† £520.00 £624.00 inc. VAT

 $^{^{\}dagger}$ Prices shown are recommended retail prices. VAT quoted at 20 % . * Gravity Pumped variant comes with integral pump.



† Prices shown are recommended retail prices. VAT quoted at 20%.

42 enquiries@aqualisa.co.uk www.aqualisa.co.uk 43

Includes clicker waste fitting. P-trap/U-bend not included.

FEATURES AND PRICES

8 Easy fit wall arm

Visage[™] smart





200mm

DRENCHER HEAD

■ 200mm wall fixed drencher head with easy fit 400mm wall arm



SHOWER CONTROL

- Single outlet and dual outlet versions available ■ One touch
- start/stop button ■ 'Shower ready' LED lighting display

max 360mm



 $VISAGE^{TM}$ **SMART EXPOSED**

REMOTE **CONTROL**

- Suitable for use with single outlet and dual outlet products
- 'Shower ready' LED lighting display



BATH OVERFLOW FILLER

VISAGE™ smart dual outlet **VISAGE™** smart shower







VSD.A1.BV.DVFW.14 † £636.67 £764.00 inc. VAT Gravity Pumped* VSD.A2.BV.DVFW.14 † £724.17 £869.00 inc. VAT

Visage™ smart exposed

with adjustable head

† £515.83 £619.00 inc. VAT

† £599.17 £719.00 inc. VAT

HP/Combi

VSD.A1.EV.14

Gravity Pumped*

VSD.A2.EV.14



Visage™ smart dual outlet with adjustable head and bath overflow filler HP/Combi

VSD.A1.BV.DVBTX.14 † £599.17 £719.00 inc. VAT Gravity Pumped* VSD.A2.BV.DVBTX.14 † £690.83 £829.00 inc. VAT



Visage™ smart concealed with adjustable head HP/Combi

VSD.A1.BV.14 † £457.50 £549.00 inc. VAT Gravity Pumped* VSD.A2.BV.14 + £545.00 £654.00 inc. VAT



Visage™ smart concealed with wall fixed drencher HP/Combi

VSD.A1.BR.14 † £457.50 £549.00 inc. VAT Gravity Pumped* VSD.A2.BR.14

† £545.00 £654.00 inc. VAT







VISAGE™ smart **■** Accessories 2 YEAR



Visage™ smart remote control VSD.B3.DS.14 † £74.17 £89.00 inc. VAT







Visage™ smart exposed rail extension (550mm) For higher than normal ceilings

when fitting Visage smart exposed systems 223217

† £24.17 £29.00 inc. VAT



Product measurements are for guidance only. Please refer to installation guides for installation requirements. Includes clicker waste fitting P-trap/U-bend not included.

44 enquiries@aqualisa.co.uk www.agualisa.co.uk 45

be inspired

Mixer Showers



Dream™ DCV	50	Midas™ 100	64
Dream™	52	Siren™ SL	66
Aquastream™	54	Colt TM	68
Aspire™ DL	56	Aquamixa™	70
Aquatique™	58	Aquavalve™ 700	90
Midas™ 220	60	Aquavalve™ 609	92
Midas™ 110	62	Aauarian™	93

Technical Information 72-73
Features and prices 74-93



Mixer Showers – what you need to know

Aqualisa's revolutionary thermostatic shower technology broke new ground when it was launched 40 years ago. Today, our mixer showers still deliver superb showering performance, reliable temperatures and unrivalled choice and style.

Why choose a thermostatic mixer?

Thermostatic mixer showers blend hot and cold water precisely to ensure you can shower in safety and comfort at the temperature you have chosen. Many include a factory set maximum temperature but all feature an automatic shut-off function for extra safety, should your hot or cold water supply unexpectedly fail.





QUALITY IS OUR GUARANTEE

Our expertise in showering technology spans forty years, which means you're guaranteed style, performance, perfect temperature and peace of mind.

A showering experience beyond compare.





In terms of design and finishes, there are a huge range of options, including classic drencher shower heads, hand showers and indulgent body jets. You'll always find a look and a configuration to suit your needs, your taste and your budget, whether you're replacing an old shower, upgrading or creating your dream bathroom from scratch.

MORE FLOW LESS LIMESCALE

Limescale is the enemy of many conventional showers. Over time it can build up and even cause mechanisms to seize.

One of the benefits of our Thermo mixer showers is the inbuilt resistance to limescale in valves – whilst all our shower heads have rub clean nozzles.







ECO OPTIONS

More and more householders have environmental concerns. Many of our thermostatic mixer showers benefit from the clever 'eco' features we have developed over recent years. Find out more on pages 124-125.



Is it suitable for my bathroom?

Our thermostatic valves are suitable for the majority of UK domestic water systems – including high pressure, gravity and combi – but not all valves are suitable for all systems. Through the addition of a pump – most of them can be.

BAR MIXER SHOWERS

- Easy to install for replacements or upgrades
- Easy to use temperature and flow control
- Conserve water with flow regulators, 'eco' flow control and 'eco' setting on Harmony™ shower heads
- Divert options
- Easy clean nozzles reduce limescale

THERMO MIXERS

- Unique bi-metallic technology
- Sensitive to household water temperature fluctuations
- In-built limescale resistance
- Flexible options including bath shower mixers, concealed and exposed showers
- Powerful showering performance

48 enquiries@aqualisa.co.uk www.aqualisa.co.uk

Dream™ DCV

Dual outlet mixer shower with adjustable and drencher shower heads

Sleek, versatile and delivering a sensational thermostatic showering experience. The beautifully designed Dream™ dual control valve's sleek single or dual outlet options ooze quality and style – so you can create the perfect showering or bathing experience to suit your household needs and lifestyle.

- Sleek, striking design
- Sensational performance
- Luxurious, concealed valve
- Temperature override button for extra safety
- Luxurious drencher and adjustable shower heads with easy clean nozzles to help reduce limescale build-up
- Single or dual outlet shower and bath fill systems



- Harmony[™] head with a choice of 4 impressive spray patterns
- The 'Eco' spray setting saves up to 25% water without compromising performance
- Separate flow and temperature
- Suits high pressure, combination boiler and boosted gravity water systems
- 5 year guarantee



BATHING BLISS

For households in a hurry or where space is at a premium, Dream™ DCV adjustable dual outlet shower teamed with a bath fill is a versatile, stylish option.



Slimline concealed valve and easy to use single and dual outlet controls – the perfect choice for α stylish family bathroom



250mm drencher shower head for an all over deluge shower









Dream™

Mixer shower with fixed or adjustable head

A dream to look at, and a dream to use, a stunning range of thermostatic mixer showers packed with desirable features.



- Luxurious quality and design
- Aqualisa unique bi-metallic thermostatic technology for precise, reliable performance
- Temperature override button for extra safety
- Separate on/off and temperature control levers for greater control
- Metal controls with luxury chrome finish
- 'Eco' spray setting delivers up to 25% water saving without compromising performance
- Fixed and adjustable 4 spray 105mm Harmony[™] shower heads with easy clean nozzles available to help reduce limescale build-up
- Suits all approved UK domestic water systems



Features include dual lever, all metal controls for style, durability and reliability



YOUR SHOWERING DREAMS COME TRUE

A stunning, high-end range of thermostatic mixer showers with features such as dual lever, all metal controls and our renowned $bi\text{-}metallic technology. Harmony}^{\text{\tiny{IM}}} \text{ shower}$ heads deliver four spray patterns for sensational performance.



Aquastream[™] Thermo

Mixer power shower with adjustable head



Designed specifically for gravity systems. The ergonomic all-in-one thermostatic power shower with its own integrated pump delivers exceptional performance.



- Separate flow and temperature control
- Integrated booster pump for power shower performance
- Two flow settings to make the most of your plumbing system
- 90mm Harmony[™] head with α choice of 4 impressive spray patterns
- 'Eco' spray setting delivers up to 25% water saving
- Easy clean nozzles help reduce limescale build-up
- For gravity systems only



Features include two flow settings to make the most of your plumbing system

TIME TO UPGRADE?

The clever, surface-mounted nature of the shower's pump means that Aquastream™ is ideal for shower replacements and upgrades. Read more about the advantages of retrofitting Aqualisa showers on page 126 or call 01959 560 010 and speak to one of our experts.








Aspire[™] DL

Mixer shower with fixed or adjustable head

Sophisticated, sleek and stylish, the Aspire™ dual lever shower combines timeless good looks with precise control over temperature and water flow. And it comes with a 5 year guarantee.

- Luxury brass valve with chrome finish
- Dual lever for effective flow and temperature control
- Generously proportioned 105mm Harmony™ shower head with 4 impressive spray patterns
- 'Eco' spray setting delivers up to 25% water saving
- Easy clean nozzles to help reduce limescale from shower heads
- Exposed and concealed systems are available
- Suits all approved domestic UK water systems





Aspire™ DL is designed for use with all approved UK domestic water systems. It is available in a concealed or exposed body style



Aspire™ DL exposed is the perfect choice for exposed shower refurbishments, upgrades and replacements - the adjustable elbows are easy to adjust, making it a favourite with installers





Aquatique[™] Thermo

Mixer shower with adjustable or drencher heads

Classic styling meets sensational showering and the timeless luxury of solid brass valves and shower heads - AquatiqueTM is a stunning addition to any bathroom.





A generous range of shower head options means you are sure to find a shower that suits your needs and style



To find your perfect configuration, choose from concealed or exposed valves in chrome or gold

PROVEN TECHNOLOGY

The Aquatique™ Thermo range combines traditional elegance with Aqualisa's thermostatic technology. Constantly refined and improved over the last 40 years, for an unsurpassed shower experience. A unique bi-metallic valve control instantly reacts to temperature fluctuations and water flow for a consistent performance. A shower that's as stylish as it is invigorating.





Midas™ 220

Shower, bath shower mixer and shower column



- saving design combined with quality metal finish and superb performance, makes it the perfect contemporary shower for a modern family bathroom.
- Brass valve with slimline, space saving design
- Temperature override button for family-safe showering
- Integrated diverter for easy switching between outlets (SC and BSM only)
- 105mm slimline shower head with 3 spray patterns
- 250mm fixed drencher head
- Smooth chrome hose
- Quality metal construction













Midas™ 220 (S and SC) comes complete with an Aqualisa bar valve fixing kit



For full range, features and prices See page 73



Midas™ 110

Shower, bath shower mixer and shower column



Stylish looks combined with high performance, convenience and assured safety. The Midas™ 110 range boasts features from safe touch controls and integrated diverter to make it the perfect choice for all family bathrooms.












- Stylish, modern brass valve
- Temperature override button for family-safe showering
- Integrated diverter for easy switching between outlets (SC and BSM only)
- 105mm harmony[™] shower head with 4 spray patterns
- 220mm fixed drencher head
- Quality metal construction



Midas™ 110 (S and SC) comes complete with an Aqualisa bar valve fixing kit



For full range, features and prices **See page 73**





Midas™ 100

Bar mixer shower and bath shower mixer with adjustable head

Smart, modern looks and outstanding performance make the Midas™ 100 shower and bath shower mixer range the perfect choice for the family bathroom.





- Slim, stylish bar mixer and bath shower mixer range
- Separate temperature and flow control
- Temperature override button for added family safety
- 'Eco' spray setting delivers up to 25% water saving
- Quality metal construction

- Easy clean nozzles to help reduce limescale build-up
- Adjustable 90mm Harmony™ head with a choice of 4 impressive spray patterns
- Midas 100 showers are suitable for all approved UK domestic water systems
- Bath shower mixers suit high pressure water systems only



No quibble 5 year guarantee on Midas[™] shower valves and 2 years on shower heads and kits will give you real peace of mind



Siren[™] SL

Mixer shower with adjustable head



Family friendly shower design that is a joy to use. Siren™ SL's exposed and concealed single lever controls make showering simple. Siren™ SL showers come complete with an adjustable Harmony™ shower head with 4 spray patterns, which includes an 'eco' spray.



- Luxury brass valve with chrome finish
- Easy to use, single lever control
- Family-safe thermostatic showering
- Harmony[™] head with a choice of 4 impressive spray patterns
- The 'Eco' spray setting uses up to 25% less water
- Easy clean nozzles help reduce limescale build up
- Choose from exposed or concealed shower systems
- Suits all approved UK domestic water systems



The ideal choice for family-safe thermostatic showering

EASY INSTALLATION

Looking for an easy refurbishment solution? The Siren $^{\text{\tiny{TM}}}$ SL exposed option has clever adjustable elbows making it perfect for both new and refurbishment installations.









$Colt^{m}$

Mixer shower with adjustable head

Colt™ is an Aqualisa thoroughbred with style, quality and performance that comes as standard. A great looking shower with great performance. Perfect for family bathrooms.



- Aqualisa's unique bi-metallic thermostatic technology for precise, reliable performance
- Exposed and concealed systems available
- Separate on/off and temperature control
- Temperature override button
- 90mm Harmony[™] head with a choice of 4 impressive spray patterns
- 'Eco' spray setting delivers up to 25% water saving
- Suitable for all approved UK domestic water systems



Aquamixa™ Thermo

Bath shower mixer with manual bath fill

Family showering at its friendliest, combining a thermostatic shower with a bath fill and taps. Simple, safe, stylish and easy to install – the ideal choice for bathrooms where an over-bath shower is the best option.







- Easy to install surface mounted bath shower mixer
- Quality, robust, solid brass shower valve
- Perfect for families, combining safe showering and bathing
- Our unique bi-metallic thermostatic technology
- For full range, features and prices **See page 73**
- Range of Varispray shower heads for adjustable, fixed or exposed fixed shower head configurations
- Suitable for the majority of domestic plumbing systems (ensure you match the product to your water system)



A great multitasking solution that includes bath fill, bath taps and a thermostatic mixer shower



TECHNICAL INFORMATION

MIXER SHOWERS

	DREAM™ DUAL OUTLET		DREAM™	AQUASTREAM™ THERMO	ASPIRE™ DL	AQUATIQUE™ THERMO	MIDAS™ 220	MIDAS™ 110	MIDAS™ 100	SIREN™ SL	COLT TM	AQUAMIXA™ THERMO
Recommended retail price from (exc VAT)	£595.00	£ 453.33	£432.50	€582.50	€395.00	£489.17	£291.67	£166.67	£165.83	£290.83	€290.83	£ 511.67
,												
Concealed valve (for less cluttered bathroom)	•	•	•		•	•				•	•	
Exposed valve (ideal for easy installation)				•	•	٠	•	•	•	•	•	•
Bath shower combination	•						٠	•	•			•
Divert to more than one outlet	•						•	•	•			•
Flow control	•	•	Single	Single/Boost	Variable	Single	•	•	Variable	Variable	Single	Single
				Jiligie/Doost	variable	Single				variable		Jiligie
Temperature override button Smooth glide temperature		•	•				٠	•	٠		•	
control	•	•	•	•	•	•	٠	•	٠	٠	•	٠
'Safe to touch' controls			•	•		•	٠	•	٠		•	
Controller finish	Chrome plated luxury brass	Chrome plated luxury brass	Chrome plated luxury brass	Satin/chrome White White/chrome	plated luxury	Chrome or gold plated luxury brass/Ceramic	Chrome plated luxury brass	Chrome plated luxury brass	Chrome plated	Chrome plated luxury brass	Chrome plated	Chrome plated luxury brass
Adjustable head size (diameter)	105mm	105mm	105mm	90mm	105mm	60mm	105mm	105mm	90mm	90mm	90mm	90mm
Number of sprays on handsets	4	4	4	4	4	1	3	4	4	4	4	3
Drencher head or fixed head (diameter)	250mm	250mm	105mm		105mm	125mm /200mm	250mm	220mm				90mm
Hose style	Ribbed	Ribbed	Ribbed	Ribbed	Ribbed	Ribbed	Smooth	Ribbed	Ribbed	Ribbed	Ribbed	Ribbed
Water saving spray patterns	•		•					•		•	•	
Eco-stop flow control												
Easy fit installation					• Exposed		•	•	•	• Exposed		•
Retrofit suitability					• Exposed			•	•	• Exposed		
y					Z.,posed					Enposed		
Valve and fittings	5	5	5	3	5	3	5	5	5	5	2	3
Shower heads, rails and fittings	2	2	2	2	2	2	2	2	2	2	2	2

Dream™ DCV



5 Adjustable rail fitting

6 Chrome gel hanger

10 Temperature override button11 Temperature control

switching between outlets

13 Temperature override button

14 Temperature control

8 Easy fit wall arm
SINGLE OUTLET VALVE

DUAL OUTLET VALVE

9 Flow control

7 Chrome plated metal hose – length 1.5m

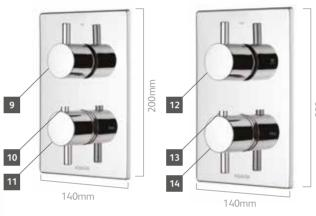
12 Flow control with integral diverter for easy



250mm

WALL FIXED DRENCHER HEAD

■ 250mm wall fixed drencher head with easy fit 400mm arm



SINGLE OUTLET VALVE

DUAL OUTLET VALVE

■ Dream[™] DCV controls come with a pair of 25mm levers which can be simply inserted if required.



BATH OVERFLOW FILLER

Includes clicker waste fitting. P-trap/U-bend not included.

Product dimensions are for guidance only. Please refer to installation guides for installation requirements.

DREAM™ DCV







Dream™ DCV mixer shower with adjustable head – HP/Combi DRMDCV001

† £453.33 £544.00 inc. VAT



with wall fixed drencher
- HP/Combi

DRMDCV002
† £453.33 £544.00 inc. VAT



outlet mixer shower with adjustable head and wall fixed drencher – HP/Combi DRMDCV003 † £649.17 £779.00 inc. VAT



Dream™ DCV dual outlet mixer shower with adjustable head and bath overflow filler – HP/Combi DRMDCV004

† £595.00 £714.00 inc. VAT




Easy fit ceiling arm assembly 910377

910377 + £49.17 £59.00 inc. VAT



[†] Prices shown are recommended retail prices. VAT quoted at 20%.





Product dimensions are for guidance only. Please refer to installation guides for installation requirements.
† Prices shown are recommended retail prices. VAT quoted at 20%.

Product dimensions are for guidance only. Please refer to installation guides for installation requirements. † Prices shown are recommended retail prices. VAT quoted at 20%.

76 enquiries@aqualisa.co.uk www.aqualisa.co.uk 77

Aquastream™ Thermo



KEY FEATURES

- 1 Easy clean nozzles
- 2 Easy click spray selector
- 3 Anti-twist hose connector
- 4 Chrome pinch grip slider
- 5 Gel hanger
- 6 Chrome plated metal hose length 1.5m
- 7 On/off flow control two flow settings
- 8 Temperature control

AQUASTREAM™ Thermo LP WORK RETIREN 4. SPRAY 7. FRAY 7. SPRAY 8. YEAR 6. GOLDANTE 1. SPRAY 8. YEAR 6. GOLDANTE 1. SPRAY 1. SP



Aquastream™ Thermo mixer power shower with adjustable head 813.40.01

† £640.00 £768.00 inc. VAT



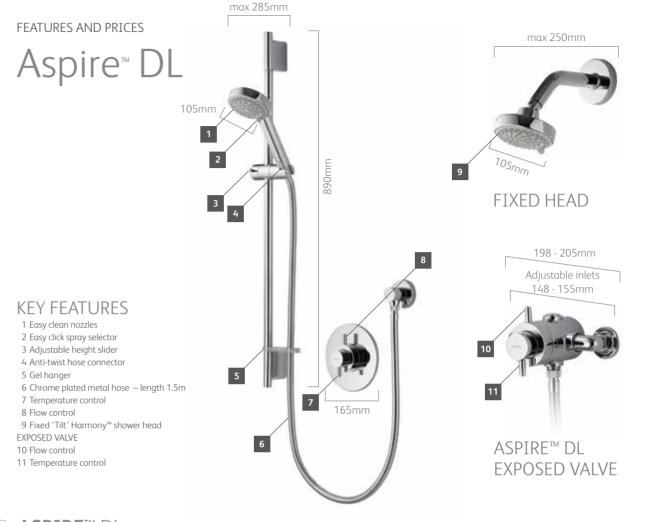
Aquastream™ Thermo mixer power shower with adjustable head 813.40.20 + £599.17 £719.00 inc. VAT

AWAILABLE IN WHITE CHROME

Aquastream™ Thermo
mixer power shower with
adjustable head
813.40.21
† £582.50 £699.00 inc. VAT

hermo wer with







Product dimensions are for guidance only. Please refer to installation guides for installation requirements. † Prices shown are recommended retail prices. VAT quoted at 20%.

Product dimensions are for guidance only. Please refer to installation guides for installation requirements. † Prices shown are recommended retail prices. VAT quoted at 20 %.



Product dimensions are for guidance only. Please refer to installation guides for installation requirements.

AQUATIQUE™ Thermo







Aquatique™ Thermo

† £489.17 £587.00 inc. VAT

† £207.50 £249.00 inc. VAT

- chrome

Valve: 500.00.01

Head: 580.01

concealed mixer shower

with fixed 8" drencher head



Aquatique™ Thermo

† £489.17 £587.00 inc. VAT

† £132.50 £159.00 inc. VAT

- chrome

Valve: 500.00.01

Head: 550.01

concealed mixer shower

with fixed 5" drencher head







Aquatique™ Thermo concealed mixer shower with adjustable head – chrome

† £489.17 £587.00 inc. VAT Head: 560.01 † £236.67 £284.00 inc. VAT

Valve: 500.00.01

Aquatique™ Thermo exposed mixer shower with adjustable head - chrome Valve: 500.10.01

† £489.17 £587.00 inc. VAT Head: 561.01 † £232.50 £279.00 inc. VAT













Aquatique™ Thermo

Valve: 500.10.01

Head: 581.01

chrome

exposed mixer shower with

fixed 8" drencher head -

+ £489.17 £587.00 inc. VAT

† £278.33 £334.00 inc. VAT







Valve: 500.10.01 † £489.17 £587.00 inc. VAT Head: 551.01 † £207.50 £249.00 inc. VAT



Concealed valve: 500.00.04 † £586.67 £704.00 inc. VAT

Exposed valve: 500.10.04

† £586.67 £704.00 inc. VAT Concealed fixed 5" drencher head: 550.04

† £232.50 £279.00 inc. VAT

Concealed fixed 8" drencher

head: 580.04 † £303.33 £364.00 inc. VAT

Exposed fixed 5" drencher head:

551.04

† £303.33 £364.00 inc. VAT

Exposed fixed 8" drencher head: 581.04

† £374.17 £449.00 inc. VAT

Concealed adjustable

head: 560.04

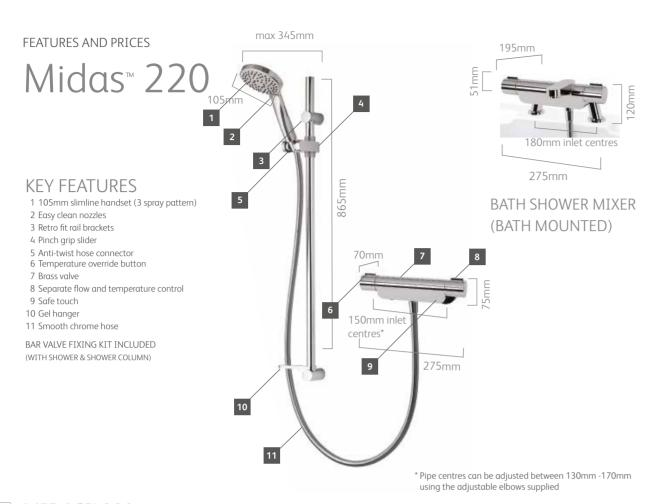
† £332.50 £399.00 inc. VAT

Exposed adjustable head: 561.04

† £332.50 £399.00 inc. VAT

 \dagger Prices shown are recommended retail prices. VAT quoted at 20 % .

80 enquiries@aqualisa.co.uk www.aqualisa.co.uk 81





MIDAS™ 220 ■





Midas™ 220 bar mixer shower with adjustable head

MD220S

† £291.67 £350.00 inc. VAT



Midαs™ 220 shower column mixer with adjustable head

HP/Combi MD220SC

† £400.00 £480.00 inc. VAT



Shower

head

Midas™ 220

handset

shower features:

105mm slimline

Spray patterns

mixer with adjustable head

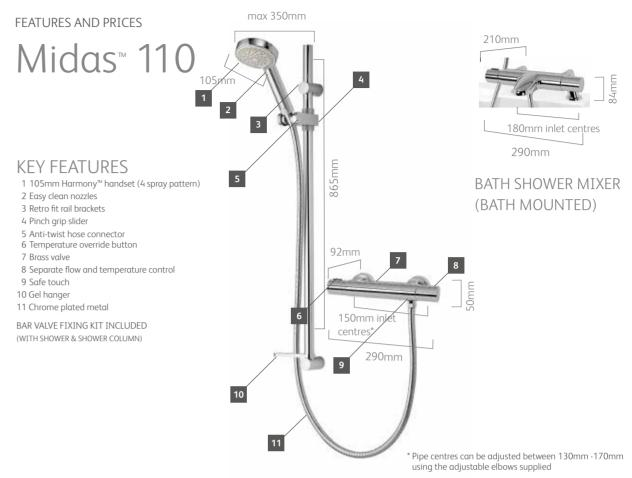
HP/Combi MD220BSM

† £345.83 £415.00 inc. VAT

Plus wall mount fitting kit 525301 † £11.67 £14.00 inc. VAT

Product dimensions are for guidance only.

Please refer to installation guides for installation requirements. † Prices shown are recommended retail prices. VAT quoted at 20%.



MIDAS™ 110 **■**





† £166.67 £200.00 inc. VAT



Midαs™ 110 shower column mixer with adjustable head

† Prices shown are recommended retail prices. VAT quoted at 20%.

HP/Combi MD110SC

† £312.50 £375.00 inc. VAT



Midas™ 110 bath shower mixer with adjustable head

HP/Combi MD110BSM

† £236.67 £284.00 inc. VAT

Plus wall mount fitting kit 525301 † £11.67 £14.00 inc. VAT

Product dimensions are for guidance only. Please refer to installation guides for installation requi





Midas™ 100



max 290mm

KEY FEATURES

- 1 Easy clean nozzles
- 2 Easy click spray selector
- 3 Anti-twist hose connector
- 4 Gel hanger
- 5 Chrome hose length 1.25m (shower) length 1.75m (bath shower mixer)
- 6 Adjustable height slider
- 7 Flow control
- 8 Temperature override button
- 9 Temperature control
- 10 Diverter knob
- 11 Diverter knob

* Pipe centres can be adjusted between 130mm -170mm using the adjustable elbows supplied



MIDAS™ 100 ■



Midas™ 100 bath shower

† £249.17 £299.00 inc. VAT

† £11.67 £14.00 inc. VAT

Plus wall mount fitting kit

MD100BSM

525301

mixer with adjustable head

Midas™ 100 bar mixer shower with adjustable head MD100BAR

† £165.83 £199.00 inc. VAT

Midas™ 100 bar mixer shower with adjustable head and 'easy fit' bracket

MD100EBAR

† £190.83 £229.00 inc. VAT



BATH SHOWER MIXER (BATH MOUNTED)

Product dimensions are for guidance only.
Please refer to installation guides for installation requirements.
† Prices shown are recommended retail prices. VAT quoted at 20%.

2 MIDAS™ Accessories ■



Concealed fixing bracket

† £36.67 £44.00 inc. VAT

MD300EFB



Bar valve fixing kit

† £36.67 £44.00 inc. VAT

BAR001FIX









479103

flow regulator and housing

flow regulator and housing

flow regulator and housing

479102

Midαs™ 12lpm

† £5.83 £7.00 inc. VAT

† £5.83 £7.00 inc. VAT

Midas™ 9lpm

Midas™ 8lpm

479101

479102

HP/Combi MD300BMT

Midαs™ 6lpm basin tap aerator 479104

Midαs™ 2lpm basin tap jet spray 479105



MD300BMT

† £86.67 £104.00 inc. VAT

† £5.83 £7.00 inc. VAT

† £5.83 £7.00 inc. VAT

† £5.83 £7.00 inc. VAT Midas™ 6lpm flow regulator and housing 479103

910056

† £5.83 £7.00 inc. VAT



pipe fittings (pair) 479106 † £40.83 £49.00 inc. VAT Wall mount fitting kit 525301 † £11.67 £14.00 inc. VAT

Product dimensions are for guidance only. Please refer to installation guides for installation requirements. \dagger Prices shown are recommended retail prices. VAT quoted at 20%.

84 enquiries@aqualisa.co.uk www.waaquadlisaa.coo.ukk 85

Siren[™] SL



max 285mm



KEY FEATURES

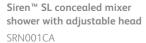
- 1 Easy clean nozzles
- 2 Easy click spray selector
- 3 Adjustable height slider
- 4 Anti-twist hose connector 5 Gel hanger
- 6 Chrome plated metal hose length 1.5m
- 7 Flow and temperature control EXPOSED VALVE
- 8 Flow and temperature control

SIREN™ SL shower









† £315.83 £379.00 inc. VAT



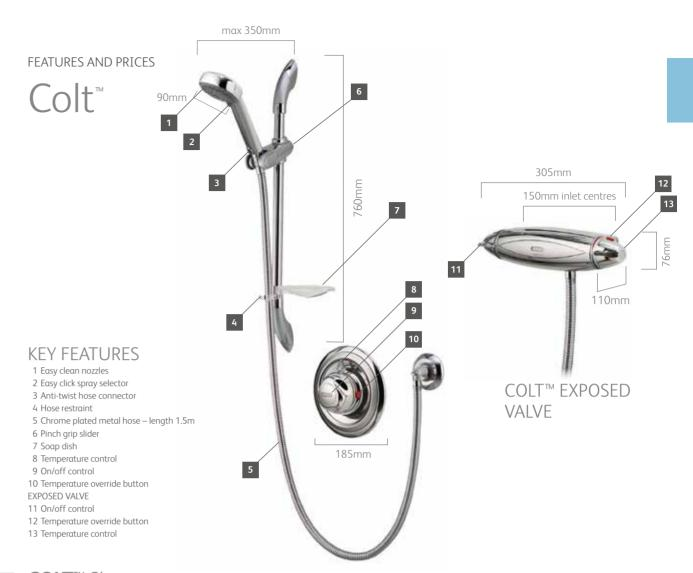
Siren™ SL exposed mixer shower with adjustable head

SRN001EA

† £290.83 £349.00 inc. VAT




Product dimensions are for guidance only. Please refer to installation guides for installation requirements. † Prices shown are recommended retail prices. VAT quoted at 20%.



COLT™ Shower







COLT001CA

† £315.83 £379.00 inc. VAT



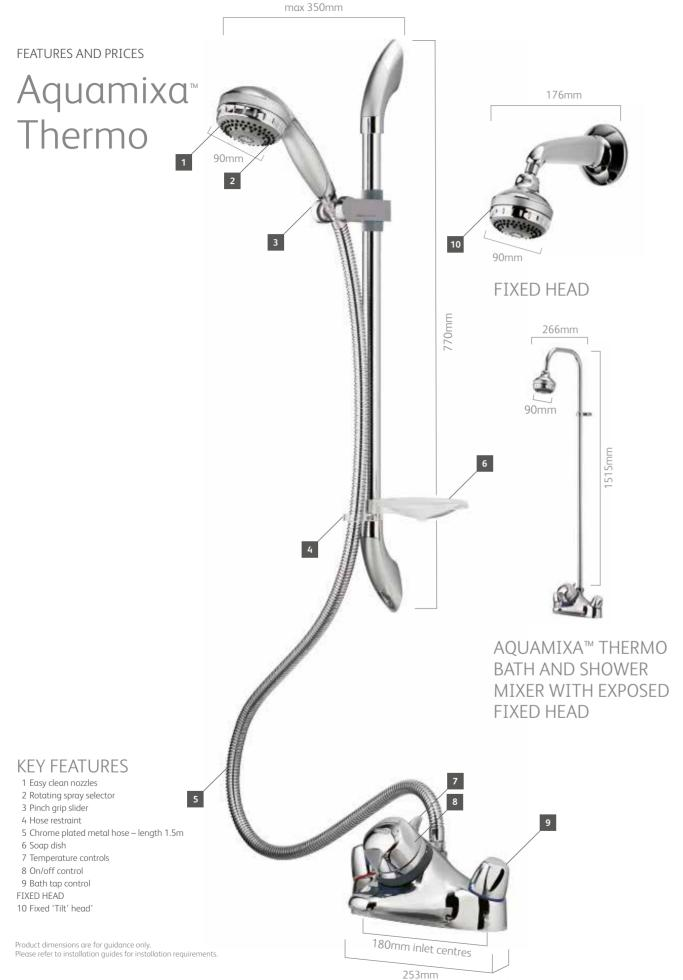
with adjustable head

COLT001EA † £290.83 £349.00 inc. VAT



Product dimensions are for guidance only. Please refer to installation guides for installation requirements. \dagger Prices shown are recommended retail prices. VAT quoted at 20%.

86 enquiries@aqualisa.co.uk www.aqualisa.co.uk 87




AQUAMIXA™ THERMO **—**









Gravity/mains fed valve 300.01


† £511.67 £614.00 inc. VAT Combination boiler valve

310.01

† £511.67 £614.00 inc. VAT Varispray head

99.40.01 † £199.17 £239.00 inc. VAT Turbostream head

99.20.01 † £215.83 £259.00 inc. VAT



Aquamixa™ Thermo bath shower valve with fixed head

Gravity/mains fed valve 300.01 † £511.67 £614.00 inc. VAT

Combination boiler valve 310.01

† £511.67 £614.00 inc. VAT Varispray head


99.50.01 † £136.67 £164.00 inc. VAT Plus

Fixed head kit concealed 308001 † £49.99 £59.99 inc. VAT

Turbostream head 99.30.01

† £149.17 £179.00 inc VAT Plus Fixed head kit concealed

† £49.99 £59.99 inc. VAT



Aquamixa™ Thermo bath shower valve with exposed fixed head

Gravity/mains fed valve 300.01 † £511.67 £614.00 inc. VAT Combination boiler valve 310.01

† £511.67 £614.00 inc. VAT

Riser kit inc. Varispray head 182723

† £193.33 £231.99 inc. VAT

Shower heads

Aquamixa™ Thermo shower is suitable to use with: 90mm adjustable Varispray or Turbostream heads



90mm Varispray head spray patterns









90mm Turbostream head spray patterns







A new shower deserves a new tap. Our new pin lever collection is a great option that will complement any of our showers.



Small pillar tap CB.SPT.01 † £62.49 £74.99 inc. VAT



Large pillar tap CB.LPT.01 † £70.83 £84.99 inc. VAT



Deck mounted bath filler CB.DBF.01 † £95.83 £114.99 inc. VAT

36mm 88 enquiries@aqualisa.co.uk www.aqualisa.co.uk 89

 $[\]pm$ Prices shown are recommended retail prices. VAT quoted at 20 % .

Aquavalve™ 700 Thermo







AQUAVALVE™ 700 THERMO WITH FIXED HEAD



AQUAVALVE™ 700 THERMO EXPOSED VALVE

AQUAVALVE™ 700 THERMO





Aquavalve™ 700 Thermo concealed mixer shower with adjustable head - chrome

Valve 700.50.01

† £482.50 £579.00 inc. VAT

Varispray head 99.40.01

† £199.17 £239.00 inc. VAT

Turbostream head 99.20.01

† £215.83 £259.00 inc. VAT



Aquavalve™ 700 Thermo concealed mixer shower with fixed head - chrome

Valve 700.50.01

† £482.50 £579.00 inc. VAT

Varispray head 99.50.01

† £136.67 £164.00 inc. VAT

Turbostream head 99.30.01

+ £149.17 £179.00 inc. VAT

Aquavalve™ 700 Thermo exposed mixer shower with adjustable head - chrome


Valve 700.51.01

† £482.50 £579.00 inc. VAT

Varispray head 99.40.01

† £199.17 £239.00 inc. VAT Turbostream head

99.20.01 † £215.83 £259.00 inc. VAT



Aquavalve™ 700 Thermo exposed mixer shower with fixed head - chrome

Valve 700.51.01

† £482.50 £579.00 inc. VAT

Varispray head 99.51.01

† £153.33 £184.00 inc. VAT

Turbostream head 99.31.01

† £165.83 £199.00 inc. VAT

AQUAVALVE™ ■ **700 THERMO** Accessories



Aquajet diverter

92.03.01 – chrome † £170.00 £204.00 inc. VAT 92.03.04 - gold † £211.67 £254.00 inc. VAT



Aquajet body jet

99.02.01 - chrome † £61.67 £74.00 inc. VAT 99.02.04 - gold † £90.83 £109.00 inc. VAT

Concealed valve: 700.50.04

† £586.67 £704.00 inc. VAT

Exposed valve: 700.51.04

† £590.83 £709.00 inc. VAT Adjustable Varispray head: 99.40.04

† £282.50 £339.00 inc. VAT Adjustable Turbostream head: 99.20.04

† £299.17 £359.00 inc. VAT Fixed Varispray head: 99.50.04

† £215.83 £259.00 inc. VAT Fixed Turbostream head: 99.30.04 † £232.50 £279.00 inc. VAT



Aguavalve™ 700 is suitable to use with: 90mm adjustable Varispray or Turbostream heads















90mm Turbostream head

spray patterns

† Prices shown are recommended retail prices, VAT guoted at 20%.

Product dimensions are for guidance only.
Please refer to installation guides for installation requirements.

11 Temperature control

90 enquiries@aqualisa.co.uk www.agualisa.co.uk 91

Aquavalve™ 609 Thermo



Shower heads Aguavalve™ 609 and Aguarian™ Thermo are suitable to use with: 90mm adjustable Varispray or Turbostream heads 90mm Varispray head spray patterns 90mm Turbostream head spray patterns

THERMO 9







Aquavalve™ 609 Thermo concealed valve with adjustable or fixed head – chrome

Concealed valve C609.01T † £424.17 £509.00 inc. VAT

Adjustable Varispray head 99.40.01 †£199.17 £239.00 inc. VAT

Adjustable Turbostream head 99.20.01 †£215.83 £259.00 inc. VAT Fixed Varispray head 99.50.01

† £136.67 £164.00 inc. VAT

Fixed Turbostream head 99.30.01

† £149.17 £179.00 inc. VAT

Concealed valve C609.04T † £532.50 £639.00 inc. VAT

Adjustable Varispray head 99.40.04

† £282.50 £339.00 inc. VAT Adjustable Turbostream

head: 99.20.04 † £299.17 £359.00 inc. VAT

† £232.50 £279.00 inc. VAT

Fixed Varispray head: 99.50.04 † £215.83 £259.00 inc. VAT

Fixed Turbostream head:

White

Concealed valve C609.20T † £390.83 £469.00 inc. VAT

Adjustable Varispray head 99.40.20

† £124.17 £149.00 inc. VAT Adjustable Turbostream head: 99.20.20

† £140.83 £169.00 inc. VAT Fixed Varispray head: 99.50.20

† £99.17 £119.00 inc. VAT Fixed Turbostream head: 99.30.20

† £107.50 £129.00 inc. VAT

White/Chrome Concealed valve C609.21T

† £395.00 £474.00 inc. VAT

Adjustable Varispray head 99.40.21

† £149.17 £179.00 inc. VAT Adjustable Turbostream head: 99.20.21

† £165.83 £199.00 inc. VAT

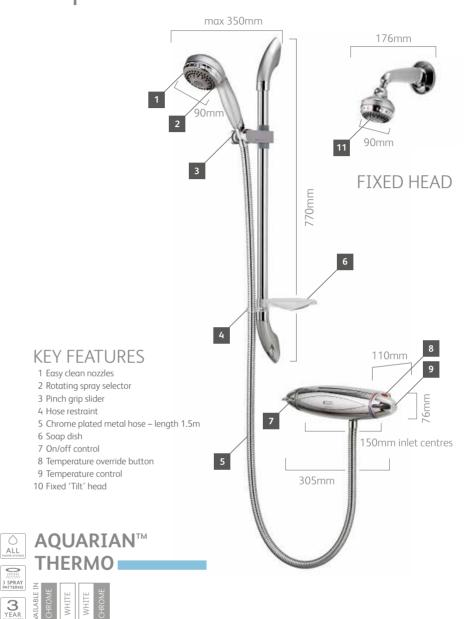
Fixed Varispray head: 99.50.21 † £99.17 £119.00 inc. VAT

Fixed Turbostream head: 99.30.21

† £111.67 £134.00 inc. VAT

FEATURES AND PRICES

Aquarian[™] Thermo



White

Aquarian™ Thermo exposed

valve with adjustable or

fixed head - chrome

Exposed valve E99.01T

† £424.17 £509.00 inc. VAT

Fixed Varispray head

99.30.01

Fixed Turbostream head

† £149.17 £179.00 inc. VAT

Adjustable Varispray head

99.40.01 +£199.17 £239.00 inc. VAT

99.20.01 †£215.83 £259.00 inc. VAT

99.50.01 †£136.67 £164.00 inc. VAT

Adjustable Turbostream head

Exposed valve E99.20T † £357.50 £429.00 inc. VAT

Adjustable Varispray head 99.40.20

† £124.17 £149.00 inc. VAT Adiustable Turbostream head 99.20.20

+ £140.83 £169.00 inc. VAT

Fixed Varispray head 99.50.20 † £99.17 £119.00 inc. VAT

Fixed Turbostream head 99.30.20

† £107.50 £129.00 inc. VAT

White/Chrome

Exposed valve E99.21T † £357.50 £429.00 inc. VAT

Adjustable Varispray head 99.40.21

† £149.17 £179.00 inc. VAT Adjustable Turbostream head 99.20.21

† £165.83 £199.00 inc. VAT

Fixed Varispray head 99.50.21 † £99.17 £119.00 inc. VAT

Fixed Turbostream head 99.30.21

† £111.67 £134.00 inc. VAT

Shower Pumps



Mach 1.2 Bar twin ended shower pump MC0120 † £308.00 £369.60 inc. VAT



shower pump MC0250 + £462.00 £554.40 inc. VAT



Mach 3.4 Bar twin ended shower pump MC0340 † £514.00 £616.80 inc. VAT

Suitable for use with mixer showers and single outlet smart showers on Gravity water systems only.

Not suitable for use with Aauastream™ Thermo. integral pumped smart showers and smart dual outlet showers on Gravity water systems.

be inspired

Electric Showers



Aqualisa Lumi™ Electric	98
Aqualisa Sassi™ Electric	100
Quartz™ Electric	102
Vitαlise™ SLX	104
Vitalise™ SL	106
Vitalise™ S	108

Technical Information 110 112-119 Features and prices

All our electric showers carry the European Water Label and are rated Energy Efficiency 'A'







Electric Showers – what you need to know

Our electric showering has been as influential as our ground breaking smart showers and ThermacoilTM valves, with the award-winning and Which? best buy QuartzTM Electric range, and new Aqualisa LumiTM and SassiTM spearheading a new generation of luxury, modern looking electric showers.



A CHOICE OF STYLES AND PRICES

Our wide range of electric showers, offer you the choice of different styles, finishes and prices to suit you and your budget. New Aqualisa LumiTM and SassiTM Electric ranges are the ultimate in luxury with ultra-modern finishes and featuring customisation options. Award-winning and Which? best buy QuartzTM Electric is perfect if you're after a simple, elegant look or choose from our zesty VitaliseTM collection for a more budget friendly option.



Why choose electric?

Electric showers are safe, simple-to-use and straightforward to install. Crucially they take water from the mains cold water supply and instantly heat it, which means you don't have to use any precious stored hot water.



THE POWER RATINGS

8.5kW, 9.5kW and 10.5kW electric showers are available, as are a choice of finishes that range from glass with colourful mosaic and mirror to popular graphite, chrome and brilliant white.



HOT WATER WHENEVER YOU NEED IT

Electric showers are ideal in homes where hot water is in constant demand, or in particularly high demand at peak periods. For example, if you have a large family getting ready for school or work at the same time, the hot water from an immersion tank might not be able to cope. An electric shower could be installed in a second bathroom, or in all bathrooms, without affecting the supply of hot water.



DID YOU KNOW?

QUARTZ™ ELECTRIC PIONEERED SAFER AND MORE INTELLIGENT ELECTRIC SHOWERS

Our award winning QuartzTM Electric shower has helped to transform the face of electric showering for many people. One of its key features includes Over Temperature Protection technology that prevents users from selecting dangerously high temperatures.



Is it suitable for my bathroom?

The short answer is yes. It doesn't matter whether your water system is gravity, mains or combination boiler. Electric showers are highly recommended for homes which don't have a plentiful supply of hot water. The shower instantly heats cold water so it doesn't use the stored hot water you might need for other household purposes.



Aqualisa Lumi™ Electric

Electric shower with adjustable head

Make the ultimate style statement and illuminate your senses with Aqualisa Lumi™ Electric. Featuring a mirrored glass fascia and illuminated panel with adjustable brightness. Let reflection and light brighten your day.





THEN THERE WAS LIGHT

Aqualisa Lumi™ has redefined electric showers. A design statement of mirror and light that offers you a complete sensorial experience every day. Adjust the illuminated panel brightness to suit your mood, start and stop the shower with the sensory touch control and immerse yourself under the luxurious Harmony™ shower head.



- Luxury, mirrored glass fascia with illuminated panel
- Adjust the brightness to suit your mood
- Sensory touch start/stop control
- Aerospace grade brushed stainless steel temperature
- Unique 'Over Temperature Protection' system for safe family showering
- Delayed shutdown flushes away residual hot water, reducing limescale build-up

- Harmony[™] Electric head with 5 spray settings
- Anti-twist hose connection
- Easy clean nozzles reduce limescale build-up
- White/Chrome or Chrome trim options
- Performance ratings: 8.5kW, 9.5kW and 10.5kW (@240V)
- Suitable for mains cold water systems only





"Wow! FIVE COLOURS mosaic tiles. 5 colours to

Aqualisa Sassi™ Electric

Electric shower with adjustable head

Make your colour statement with Aqualisa Sassi™ Electric. Featuring a luxury glass fascia and interchangeable tiles. Choose the perfect colour to suit you and your home.



- Luxury white glass fascia
- Choice of mosaic tile colours
- Sensory touch start/stop control
- Aerospace grade brushed stainless steel temperature control
- Unique 'Over Temperature Protection' system for safe family showering
- Delayed shutdown flushes away residual hot water, reducing limescale build-up
- Harmony[™] Electric head with 5 spray settings
- Anti-twist hose connection
- Easy clean nozzles reduce limescale build-up
- Available in 8.5kW, 9.5kW and 10.5kW performance ratings (@240V)
- Suitable for mains cold water systems only



MORE THAN JUST LOOKS

Aqualisa Sassi™ not only looks amazing but will deliver you a great showering experience every time. The sophisticated sensory touch start/stop control activates your shower in a split second and you can easily select your perfect temperature with the brushed stainless steel control.



YOUR STYLE STATEMENT

Aqualisa Sassi™ is the ultimate bathroom accessory. With its sharp lines, contemporary finish and multiple colour options, what's not to love? Take your pick from five $\mathsf{Sassi}^\mathsf{m}$ colours to enhance your bathroom.











Sassi™ Blue Sassi™ Stone Sassi™ Black Sassi™ White

YOUR COLOUR. YOUR CHOICE.

Make a bold statement with 'Sassi™ Pink' or go subtle with 'Sassi™ Stone', there's a colour to suit all styles and tastes. The hand cut glass mosaic tiles are so easy to change. Simply remove the chrome panel and swap them over for an instant makeover.



Quartz[™] Electric

Electric shower with adjustable head





Impressive design, impressive user features, impressive installation benefits and an impressive showering experience, plus a Which? best buy winner—what more could you want?





Choose from three great finishes – chrome, white, white and chrome and graphite



- Simple to use 'smooth glide' control with LED indicator
- Delivers instant hot showers with no demand on stored hot water
- Unique 'Over Temperature Protection' system for safe showering for all the family
- Delayed shutdown flushes away residual hot water, reducing limescale build-up
- Harmony[™] Electric head with5 spray settings
- Anti-twist hose connection
- Easy to clean nozzles reduce limescale build up
- Choice of 3 great finishes
- Generous footprint for easy shower replacement
- Available in 8.5kW, 9.5kW and 10.5kW performance ratings (@240V)
- Suitable for mains cold water systems only






Vitalise™ SLX

Electric shower with adjustable head

Sophisticated, multifunctional showering at its best, with everything you need to know visible on a smart display.





- Simple, push button controls
- Multifunction LCD display shows temperature, power on, heat setting and duration
- No demand on stored hot water
- 3 spray patterns

- Intelligent phased shutdown flushes out residual hot water
- 3 performance ratings 8.5kW, 9.5kW and 10.5kW (@240V)
- Stylish white and chrome finish
- Suitable for mains cold water systems only



See what you need to know on the LCD display with easy to use push button controls



Intelligent and stylish, Vitalise™ SLX also comes with a European Water Label, so you can have a great shower and be 'eco-friendly' too

REVITALISE EVERY MORNING

Vitalise™ SLX tells you all you need to know; the temperature, the time you spend in the shower and the heat setting selected. It only heats and uses the hot water required, making it cost-efficient too.



Vitalise™ SL

Electric shower with adjustable head

Stylish, smart and a very easy-to-use shower with illuminated push button controls, a choice of four heat settings and a smart white and chrome finish.





- Attractive illuminated push button controls
- Places no demand on stored hot water
- 'Power-on' LED shows when shower is ready to use
- 4 heat settings
- Helpful height adjustable shower head
- Performance ratings: 8.5kW, 9.5kW and 10.5kW (@240V)
- Straightforward to install
- Intelligent phased shutdown flushes residual hot water out of shower after use
- BEAB and European Water Label approved
- Suitable for mains cold water systems only





SAFER SHOWERING

The Vitalise $^{\text{\tiny{M}}}$ SL is a joy to use with its simple, illuminated push button heat settings. The 'Power on' LED light lets you know when your shower is ready to use. It's also packed with features to keep you showering safely, including an intelligent, phased shutdown function, which flushes away left over hot water.







Vitalise™ S

Electric shower with adjustable head



Life made easy, showering made simple. If you want to just step in and out of your shower - Vitalise™ S does a brilliant job. Aqualisa style and engineering at a fantastic price.

- Very easy to use with simple controls
- 3 invigorating spray patterns
- 'Power on' LED display indicates when ready to use
- Places no demand on stored hot water
- Easy clean nozzles reduce limescale build-up
- Height adjustable shower head
- Choice of 2 finishes
- Available in 8.5kW and 9.5kW performance ratings (@240V)
- BEAB and European Water Label approved
- Suitable for mains cold water systems only









Simple push button heat settings and 'power on' LED light ensure a safe and comfortable shower experience every time

REFRESHINGLY SIMPLE

Simple, safe and easy to use – Vitalise $^{\text{TM}}$ S is the perfect family shower. Priced to please, it is straightforward to install and delivers hot water instantly at the touch of a button. It has great eco credentials too and is European Water Label approved. You can choose from two refreshing finishes – white/chrome or white with white/chrome – and two performance ratings – 8.5kW or 9.5kW.



TECHNICAL INFORMATION

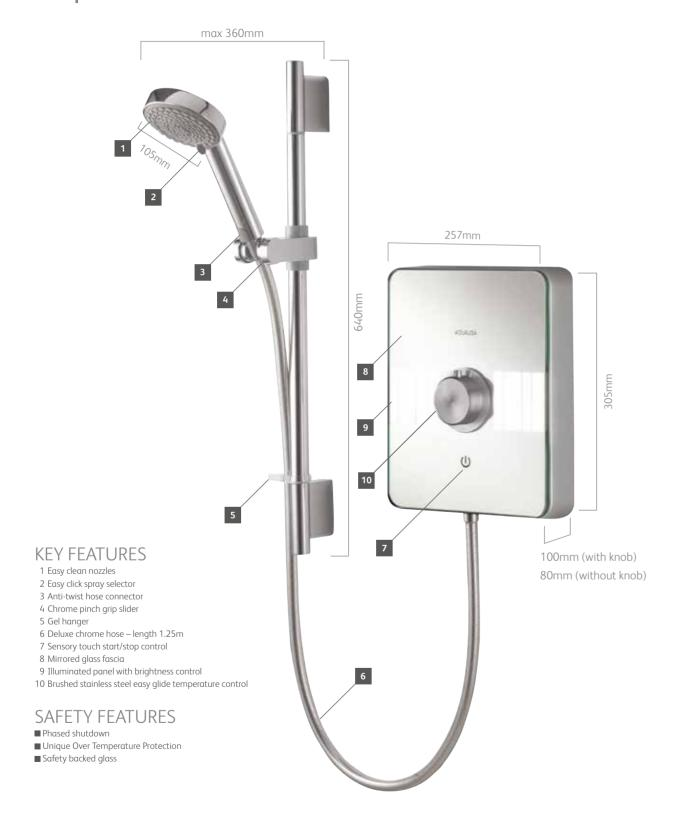
ELECTRIC SHOWERS

VITALISE™ ELECTRIC

A >	LUMI™ ELECTRIC	SASSI™ ELECTRIC	QUARTZ™ ELECTRIC	VITALISE™ SLX ELECTRIC	VITALISE™ SL ELECTRIC	VITALISE™ S ELECTRIC
Recommended retail price from (exc VAT)	£358.00	£358.00	£211.67	£215.83	£170.00	£149.17
Recommended retail price from (exe Viti)	2330.00	2330.00	2211.07	2213.03	2170.00	2115.17
Configurations available						
White						•
White / Chrome	•	•	•	•	•	•
Chrome	•		•			
Graphite / Chrome			•			
Power Rating – 8.5 kW	•	•	•	•	•	•
Power Rating – 9.5 kW	•	•	•	٠	•	•
Power Rating – 10.5 kW	٠	٠	onot White/ Chrome	٠	٠	
Shower heads, hoses and rails accessory						
Adjustable head size (diameter)	105mm	105mm	105mm	95mm	95mm	95mm
Number of sprays on handset	5	5	5	3	3	3
Rub clean nozzles on shower head	•	•	•	•	•	•
				î		
User features						
Sensory touch start/stop control	•	•				
Push button start/stop control			•	•	•	•
Illuminated panel with adjustable brightness	•					
Power on indication				•	•	•
Illuminated multifunction LCD display				•		
4 Heat settings				•	•	•
Separate power and temperature controls	•	•	•	•	•	•
Easy glide temperature control	•	•	•	•	•	•
Safety features						
Intelligent Phased Shutdown Flushes residual hot water out of system only as required				•	•	
Phased Shutdown Flushes residual hot water out of system	٠	•	•			
Heat sensor Safeguards user from high temperatures	٠	•	•	•	•	
Low pressure warning Feedback in the event of water supply issues				•	•	•
Approvals						
WRAS, European Water Label				•	•	•
BEAB, CE	•	•	•	•	•	•



Aqualisa Lumi™ Electric





Aqualisa Lumi™ Electric with Aqualisa adjustable head adjustab

8.5kW LME8501

† £358.00 £429.60

9.5kW LME9501

† £383.00 £459.60 10.5kW LME10501

† £408.00 £489.60

Aqualisa Lumi™ Electric with adjustable head

8.5kW LME8521

† £358.00 £429.60 9.5kW LME9521

† £383.00 £459.60

10.5kW LME10521

† £408.00 £489.60





Product measurements are for guidance only. Please refer to installation guides for installation requirements.

† Prices shown are recommended retail prices. VAT quoted at 20%.

112 enquiries@aqualisa.co.uk www.aqualisa.co.uk 113







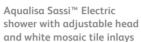










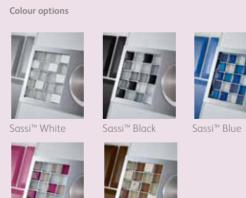


- 8.5kW SSE8521
- † £358.00 £429.60 inc. VAT 9.5kW SSF9521
- † £383.00 £459.60 inc. VAT
- 10.5kW SSE10521
- † £408.00 £489.60 inc. VAT

Mosaic tile inlays

Sassi™ Black SSE002 †£21.00 £25.20 inc. VAT Sassi™ Blue SSE003 †£21.00 £25.20 inc. VAT Sassi™ Pink SSE004 †£21.00 £25.20 inc. VAT Sassi™ Stone SSE005 †£21.00 £25.20 inc. VAT

Mosaic tile inlay options

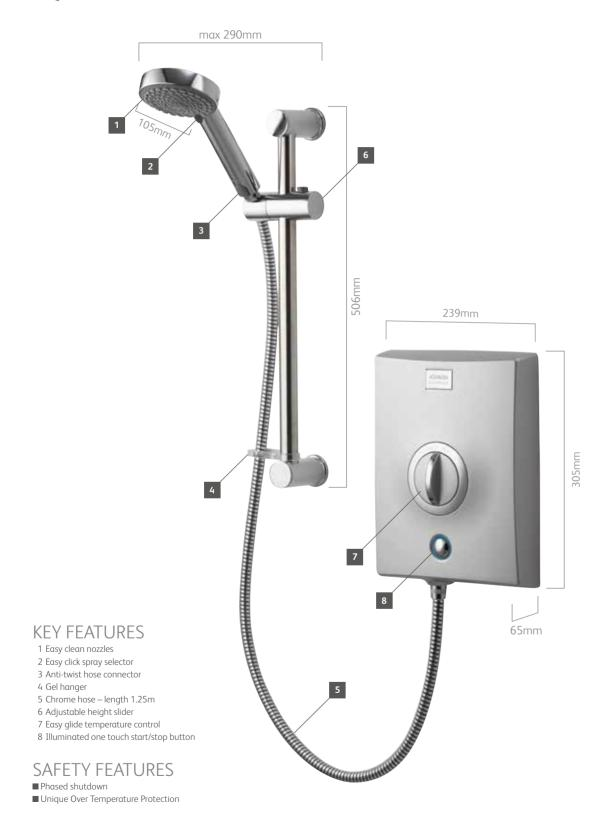




 $Product\ measurements\ are\ for\ guidance\ only.\ Please\ refer\ to\ installation\ guides\ for\ installation\ requirements.$

† Prices shown are recommended retail prices. VAT quoted at 20%.

Quartz™ Electric









8.5kW QZE8501

† £282.50 £339.00 inc. VAT 9.5kW QZE9511 † £315.83 £379.00 inc. VAT

with adjustable head

8.5kW QZE8511

10.5kW QZE10511

† £349.17 £419.00 inc. VAT



Quartz™ Electric shower with adjustable head

† £232.50 £279.00 inc. VAT

9.5kW QZE9501

† £270.00 £324.00 inc. VAT

10.5kW QZE10501 † £307.50 £369.00 inc. VAT



Quartz™ Electric shower with adjustable head

8.5kW QZE8521

† £211.67 £254.00 inc. VAT

9.5kW QZE9521

† £241.67 £290.00 inc. VAT





Product measurements are for guidance only. Please refer to installation guides for installation requirements.

† Prices shown are recommended retail prices. VAT quoted at 20%.

116 enquiries@aqualisa.co.uk www.aqualisa.co.uk 117





VITALISE™ Electric ■





Vitalise™ Electric SLX with adjustable head

- 8.5kW VTE8521SLX + £215.83 £259.00 inc. VAT
- 9.5kW VTE9521SLX
- † £228.33 £274.00 inc. VAT 10.5kW VTE10521SLX
- † £240.83 £289.00 inc. VAT



Vitalise™ Electric SL with adjustable head

- 8.5kW VTE8521SL
- † £170.00 £204.00 inc. VAT
- 9.5kW VTE9521SL
- † £182.50 £219.00 inc. VAT 10.5kW VTE10521SL
- † £195.00 £234.00 inc. VAT



Vitalise™ Electric S with adjustable head

8.5kW VTE8521S † £153.33 £184.00 inc. VAT 9.5kW VTE9521S † £165.83 £199.00 inc. VAT



Vitalise™ Electric S with adjustable head

8.5kW VTE8520S + £149.17 £179.00 inc. VAT 9.5kW VTE9520S + £157.50 £189.00 inc. VAT



 \dagger Prices shown are recommended retail prices. VAT quoted at 20 % .

get technical

Useful Information



Smart technology explained 122 Ecological features 124 Retrofitting 126 Customer care 128 129 Guarantee





Pioneering smart technology

Just as Aqualisa broke new barriers with the first bi-metallic thermostatic valve, our smart technology has revolutionised the bathroom. We launched the very first smart shower in 2001. Easy to use and install, it was quickly embraced by installers and homeowners.

The simple functionality is a breeze to use and the compact smart valve that is at the heart of every shower, makes for much greater flexibility in fitting.

WHAT ARE THE ADVANTAGES OF SMART SHOWERS?

For the user, one touch control means you don't have to fiddle with temperature or flow controls when your hands are wet and soapy. Intuitive LED lighting lets you know when the water has reached your perfect temperature and it's time to step in; no more guesswork required.

Adding a remote control is both luxurious and practical and if you have a dual outlet shower you can also use the remote to select the outlet you would like to use first.

For the installer the main advantage is being able to site the smart valve away from the showering area. There is no bulky valve to build into a wall so it can be a very speedy, fuss-free fit.





THE SMART VALVE

This ingenious kit is the beating heart of your shower. Usually sited away from the bathing area – in a loft or airing cupboard – it blends hot and cold water with thermostatic precision before directing it to your shower or bath.

All our processors have an optional 'eco' mode, activated during installation, to help you save water. A slim data cable connects the processor to the control.

If you've chosen a dual outlet shower, it will come complete with a diverter box. This is fitted in line with the shower's processor and ensures water is sent to your preferred outlet.

IS IT COMPATIBLE?

Almost certainly, yes. smart showers work perfectly with high pressure, combi and gravity water systems. For the latter, you will need to specify a shower with a pumped smart valve.

This has been designed specifically with a gravity water system in mind and, thanks to the processor's

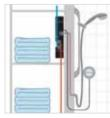
integral pump, will give your shower a helping hand.

Eco

LOCATE THE SMART VALVE...







In the airing cupboard



Under the bath

For more information on smart showering and bathing visit www.aqualisa.co.uk

BEAUTIFULLY SIMPLE CONTROLS

Thanks to a simple push button action our smart controls couldn't be easier to use. Press the button and the LED display will flash, indicating water is warming up. When the display stops flashing it's time to step in. Depending on the model, the control might also feature a 'boost' button or a button that allows you to divert water to a different shower head or bath fill.



PERFECT SHOWERING

GUARANTEED

All Aqualisa smart showers

are built with the highest specifications and come with a 5-year guarantee. Our shower ranges will

provide you with years and

years of trouble free service, are virtually maintenance

free and the Harmony™ shower heads are easy to

clean which helps to

reduce limescale build-up.

Our after sales service is

second to none and we'll

be happy to help with any

queries you may have at

any stage of your purchase

For more information on smart showers go to pages 16-17



ecological features

Every drop counts

Builders, developers and consumers are increasingly aware of their ecological responsibilities. As a shower manufacturer the need to save water, save energy consumption and reduce your bills is always top of mind.

It's estimated that an average family can get through around 600 litres of water a day*. A lot of that takes place in the bathroom.

Thankfully, advances in technology mean we can all save water and still stay clean. Aqualisa's designers have gone to great lengths to ensure we offer eco-solutions across smart, mixer and electric showering ranges with innovative ways to help you save water without compromising your showering experience. If we all do a little, a lot can be achieved.

*Based on figures from WaterWise (www.waterwise.org.uk)

1.3B(1800)

VITAL SAVINGS

All our electric showers carry the **European Water Label** and are rated Energy Efficiency 'A'





ECO SMART

Our smart showers have a number of unique eco features, to help you do your bit for the environment.

The smart valves in our Quartz™ and Visage™ smart showers can be set to 'eco' mode capable of reducing water flow by up to 33%, or as little as 8 litres per minute.

Our new $Q^{\mathbb{M}}$ smart shower features a clever proximity sensor, meaning that water is automatically reduced to minimum flow when you move away to shampoo or condition your hair or shave your legs, and then returns to your original setting as you move closer.

DID YOU KNOW?


THE AVERAGE BATH USES UP TO 100 LITRES OF WATER

That's in comparison to a quick shower, which uses around 30 litres of water. So if you want to be greener in the bathroom, it makes sense to shower. Activating Aqualisa's smart shower 'eco features' will help too – as will using the 'eco' spray on our Harmony™ shower heads, the eco-stop button on our bar valves or using appropriate flow regulators.



Control the flow

Our Midas™ showers are also available with a choice of regulators that limit water flow to as little as 6 litres per minute. They save water, reduce running costs and meet existing building regulations.



In Harmony with nature


Ideally, we all want a powerful shower that doesn't use too much water.

Shower head design is crucial in terms of both ergonomics and ecological efficiency.

Some water-saving shower heads aerate the flow of water to deliver the 'illusion' of bubbles, but we weren't prepared to compromise the way your shower looks or feels. Our Harmony™ heads use intelligent design to deliver a fuller spray whilst allowing you to make water savings of up to 25%.

When the 'eco' spray on a Harmony™ shower head is selected, the shower head concentrates and angles the spray from its two outer rings. The result is a spray pattern that is refreshing and generous yet incredibly efficient in terms of water consumption.

Harmony[™] shower heads are available on Quartz[™] and Visage[™] smart, Midas[™] 100 and 110, Aspire[™] DL, Siren[™] SL, Colt[™], Aquastream[™] Thermo and Dream[™].



Outer spray pattern



124 enquiries@aqualisa.co.uk www.aqualisa.co.uk 125

Refurbishing and refitting your bathroom?

Refurbishing an old bathroom from scratch can be a big job, so if time and budget are limited, or you simply want to smarten up your shower, why not opt for a refit? When it comes to refurbishments, Aqualisa has long been regarded as a go-to brand by those in the know. And with good reason, because no matter the system or showering technology, there's a very good chance we'll be able to help you find the perfect solution.



GO SMART, MINIMISE DISRUPTION

An exposed smart shower can be up and running in as little as a few hours.

A brilliant solution for any new bathroom, but it's especially good for over baths or bathrooms where there hasn't previously been a shower.

Because the control is mounted on the shower rail which doubles up as the blended water pipe — all that needs to be done is to feed the pipework through a small hole in the ceiling, connect it to the smart valve and fix the shower to the wall — no damage to existing tiles or décor. It really is that simple.



QUARTZ™ SMART RETROFIT WALL PLATE

Replacing an old built-in-shower with a smart model is exciting. However, if you find some damage when you remove your old shower, you can easily conceal this with a Quartz^{\mathbb{N}} smart retrofit wall plate. It's perfect for disguising the cavity left by the old valve and creates a really streamlined appearance.

DID YOU KNOW?

A SMART SHOWER
CAN SOLVE
NEGATIVE HEAD

If you need to fix a shower head above the water tank base, choose a smart shower with a pumped smart valve.



Single outlet bar valve

Upgrade a bar valve to Midas™ shower column

Changing your bar valve? Why not upgrade to a new, multitasking bar valve that offers the versatility of two shower

heads? They're ideal for busy family bathrooms and, thanks to the clever retrofit features of bar valve mixers such as Midas™ 110 and 220, installing them is a lot easier than you might think.

REPLACE AN EXPOSED SHOWER WITH AN ASPIRE™ DL OR SIREN™ SL

Replacing an older, exposed shower doesn't need to be difficult when you can use one of Aqualisa's new generation mixer showers. The exposed models of both our Aspire™ DL and Siren™ SL shower ranges feature adjustable inlet centres, ideal for refurbishment projects where a degree of flexibility is required.



EASIER ELECTRIC SHOWERING

If you need to upgrade an electric shower look no further than Quartz™ Electric. The shower has been designed with refits in mind

and has an extra roomy
'footprint' to hide all traces
of the previous shower.
Your installer will also love
it as the Quartz™ Electric
features two positions for earth
connection and will also
allow you to use the previous
shower's compression elbow,
handy for simplifying the
replacement procedure.



You have our full support

We pride ourselves on fast, friendly and efficient customer service. So, whether it's α quick question about your new shower, a technical query or if you would like to arrange a visit from one of our nationwide service engineers, simply pick up the phone, email us or visit our website for a live chat. We'll be happy to help, regardless of the age of your shower.



Contact us:

ADVICE AND SUPPORT:







Live chat: www.aqualisa.co.uk

Our telephone lines are open Monday to Friday, 8.30am to 5pm. We are closed on Bank Holidays, Saturdays and Sundays.

GENERAL ENQUIRIES:

Aqualisa Products Limited The Flyers Way Westerham Kent TN16 1DE

Switchboard: 01959 560 000

Customer Service: 01959 560 010

enquiries@aqualisa.co.uk

www.aqualisa.co.uk

Live chat: www.agualisa.co.uk



We pride ourselves on quality workmanship, engineering innovation and excellent Customer Service. Our products are covered with a manufacturer's free 1 year quarantee which can be extended up to 5 years and unlike many other manufacturers, Aqualisa's guarantee covers all parts and labour costs associated with any fault.

When you register your shower, you can easily increase your FREE guarantee to 2, 3 or even 5 years dependent on the product. Registering your shower ensures you are covered, giving you access to our dedicated UK Customer Care team and specialist engineers.

RAPID RESPONSE

Your shower is just as important to us as it is to you. Our UK Customer Care team, based in Westerham, Kent, are a friendly team of shower experts on hand to answer your queries. Our commitment to rapid response means they will assist you quickly and professionally when you need any help.

DEDICATED SUPPORT ENGINEERS

We offer nationwide coverage with our team of Aqualisa trained and approved service engineers. They are experienced and qualified engineers who fulfil the Aqualisa Customer Care promise, ensuring that our reputation for both quality and service is maintained at all times.

For more information, terms and conditions, visit www.aqualisa.co.uk/customer-care/warranty

Agualisa products are covered by a 1-year quarantee period. Please see the information below regarding the guarantee periods available once you register your product.



- Aspire[™] DL
- Dream[™]
- Dream™ DCV
- Midas[™] 100
- Midas[™] 110 Midas[™] 220
- Quartz[™] smart
- Q[™] smart Siren[™] SL
- Visage[™] smart
- Aquamixa™ Thermo
 - Aguarian[™]
 - Aguastream[™] Aquatique[™]
 - Aquavalve[™] 609
 - Aquavalve[™] 700 Thermo

Thermo



- Lumi™ Electric Mach pumps
- Quartz[™] Electric
- Sassi™ Electric
- Vitalise[™] S
- Vitalise[™] SL
- Vitalise[™] SLX
- All shower heads, kits and accessories



All products before registration Any products used in a non-residential environment

UP TO 5 YEARS

128 enquiries@agualisa.co.uk www.aguvalisaaaoalika.do29k 129



Aqualisa Products Limited The Flyers Way Westerham Kent TN16 1DE

Customer Service and Technical Helpline: 01959 560 010

Brochure request line: 0800 652 3669

Website: www.aqualisa.co.uk Email: enquiries@aqualisa.co.uk



The company reserves the right to alter, change or modify the product specifications without prior warning. Please refer to the installation guides for technical information. Registered Trademark Aqualisa Products Limited.

Copyright © Aqualisa 2017. All rights reserved. No part of this brochure may be reproduced whether by copying or storing in any medium, electronic or otherwise, without the express permission of Aqualisa subject to any contrary provision under the Copyright, Designs and Patents Act 1988. Any unauthorised reproduction of any part of this brochure may lead to a civil claim for damages or criminal prosecution.